

Product Directory 2015

Mira Showers, Enclosures, Trays & Taps





# Find out which shower is best for you

	Low pressure gravity system You'll know you have this system if: There's a cold water tank in your loft and a hot water cylinder in your airing cupboard.	High pressure - mains pressure combination boiler  You'll know you have this system if: You have a boiler the size of a small kitchen cupboard somewhere in your house – you won't have hot and cold water tanks.	High pressure mains pressure unvented You'll know you have this system if: You have a boiler the size of a small kitchen cupboard somewhere in your house.	Cold mains supply You'll know you have this system if: You don't have stored hot water at all or, don't want to use up all the hot water when you have a shower.
Mixer showers Pages 8-43	✓	<b>√</b>	✓	×
Digital showers Pages 44-55	✓	✓	✓	×
Electric showers Pages 56-73	✓	✓	✓	✓
Power showers Pages 74-79	✓	*	×	×



Many of our showers are suitable for all house systems – just look out for the symbol.

### Key technologies

#### Mira Magni-flo™

The unique patented technology of Magni-flo™ provides our mixers with up to 3 times more water flow than similar mixer showers\*, even at low pressure. Making Mira Mixers the most powerful mixers available in the UK today.

"When tested under identical conditions against a range of similar mixers at 0.1 bar pressure, which is normal in homes with low pressure. Results show that mixers with Magni-flo™ can give up to 3 times more flow than mixers from other shower companies.

#### Mira Thermostatic



Ensures that the temperature always stays to within +/-2 degrees, a safety features that makes these showers ideal for those who have young or elderly family members.

#### Mira Opti-flo™

Gives you a wider selectable flow range which means you can enjoy the full power of the shower even in the summer months when the incoming water temperature is higher.

#### Mira Sensi-flo™

Prevents scalding in the event of a loss of water pressure or if the showerhead or hose become blocked.

#### Mira Clearscale™

Incorporates Mira DualElement  $^{\mathbb{N}}$ , phased shutdown and rub-clean nozzles to cut limescale by 50% so the shower performs better and lasts longer.

#### Mira DualElement™

The heater tank runs at cooler temperatures than conventional technology providing constant power throughout the element which reduces "hot spots" where limescale can accumulate.

#### Guarantees

We are confident that you will enjoy many years of trouble free service as all our products are manufactured to the highest standards. Guarantees come as standard at Mira – simply look out for the symbols.








### Contents

Introduction	3-7
Water. We've learnt from every droplet.	3
Choosing your shower	4-7
Mixers	8-43
Introduction	8-9
Mira Agile range	10-15
Mira Adept range	16-19
Mira Coda	20
Mira Silver Mira Minilite range	21
Mira Miniduo range	22-23 24-25
Mira Element range	26-27
Mira Discovery range	28-31
Mira Minibelle	32
Mira Myline	33
Mira Miniluxe	34-35
Mira Calibre range	36-37
Mira Select range Mira Excel	38-39 40-41
Mira Realm	40-41
Mira Twin Pumps	43
Digital	44-55
Introduction Mire Platinum range	44-45
Mira Platinum range Wireless Digital Shower Controls	46-49 50-51
Mira Vision range	52-55
Electrics	56-73
Introduction	56-57
Mira Vie	58
Mira Sport range	59 60-63
Mira Sport range Mira Elite ST	64
Mira Orbis	65
Mira Escape	66
Mira Azora	67
Mira Galena	68-69
Mira Advance range	70-73
Power	74-79
Introduction	74-75
Mira Vigour range	76-77
Mira Event range	78-79
Enclosures	80-97
Introduction	80-81
Mira Leap enclosures	82-91
Mira Leap accessories	92-93
Mira bathscreens	94-95
Mira Recommends	96-97
Shower trays & wall panels	98-113
Introduction	98-99
Mira Flight trays	100-103
Mira Flight Low trays	104-107
Mira Flight Safe trays	108-111
Mira Flight wall panels	112-113
Taps	114-131
Introduction	114-115
Mira Comfort range	116-117
Mira Evolve range	118-119
Mira Fluency range	120-121
Mira Honesty range	122-123
Mira Precision range	124-125
Mira Revive range	126-127
Mira Pacammanda	128-129
Mira Recommends	130-131
Accessories	132-142
Introduction	132-133
Mira showerhead range	134-137
Additional Mira accessories	138-139
Mira fittings kits	140-142
Support	143



Making the everyday, extraordinary

















# Water. We've learnt from every droplet.

90 years of curiosity means we've learnt a lot about water. About how to make it invigorating, refreshing and soothing. We've used this expert knowledge to create some of the most exquisite and innovative designs in showering, from our digital showers to elegant taps and accessories. And now it's time to find the ones most perfect for you.

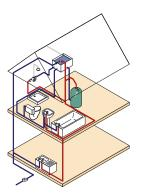
Follow steps 1, 2 and 3, then discover more about the shower that'll be just right for your household.



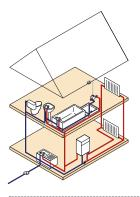


# Choosing your shower

### Step 1: What kind of water system do you have?









#### Low pressure gravity system

#### You'll know you have this system if:

There's a cold water tank in your loft and a hot water cylinder in your airing cupboard.

We recommend:

- Mixer showers (with optional pump for stronger flow)
- Digital mixer showers
- Power showers

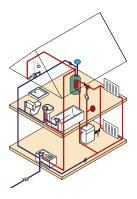
# High pressure - mains pressure combination boiler

#### You'll know you have this system if:

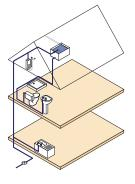
You have a boiler the size of a small kitchen cupboard somewhere in your house – you won't have hot and cold water tanks.

We recommend:

- Mixer showers
- Digital mixer showers
- Energy-saving eco showers









#### High pressure - mains pressure unvented

#### You'll know you have this system if:

You have a boiler the size of a small kitchen cupboard somewhere in your house.

We recommend:

- Mixer showers (for a powerful flow)
- Digital mixer showers (for a powerful flow)
- Energy-saving eco showers

### Cold mains supply

#### You'll know you have this system if:

You don't have stored hot water at all or, don't want to use up all the hot water when you have a shower.

We recommend

- Electric showers (the higher the kW rating, the stronger the flow)
- Pumped Mira Elite ST for low pressure cold water supplies\*

\*Must be tank fed





Compatible with all systems.



Mains pressure combination boiler. Mains pressure unvented. Low pressure gravity with pump.



Low pressure gravity system.



Cold mains supply only.

### Step 2: What type of shower do you need?

If you're replacing a shower and you don't want to re-tile, it's worth checking the position of the hot and cold water pipes and the shape and size of the replacement shower. That way you'll be sure that the new shower fits over the old screw holes and onto the pipework. To make life easier, some of our mixer showers have adjustability on the inlet pipe centres.

#### Mixer showers

Mixer showers take water from both your hot and cold water supplies and mix it to create your ideal temperature.

- Most Mira mixers feature Magni-flo $^{™}$ which provides up to 3x more flow even on low pressure
- Optional Mira twin enduro pumps for low-pressure systems
- Range of styles and sizes
- Choice of temperature control - manual, pressure balanced or thermostatic
- Most mixers work on all water systems



#### Power showers

Power showers take water from the stored hot and cold water supplies and mix it together to create your ideal temperature. All-in-one power showers have an in-built pump which also boosts the flow of water.

- Choose either an all-in-one or mixer shower and pump combination
- Perfect for homes with plenty of hot water
- Not suitable for high pressure systems



### Digital mixer showers

Digital mixers take water from your hot and cold supplies and mix it together. The digital technology ensures you enjoy the exact temperature, every time.

- Variants available for different systems
- Stabilises temperature digitally
- Additional warm up and lock off modes
- Easy to install
- Mixer unit can be mounted away from the shower, such as in the loft
- Reduced pipework
- Remote wireless control





#### Electric showers\*

Flectric showers take water from your cold water supply and warm it by passing it safely over heating elements contained within the unit.

- Works even if your boiler fails
- Works without the need for stored hot water
- All our electric showers are approved as water efficient because they use less water
- The pumped Mira Elite ST is available for low pressure gravity systems



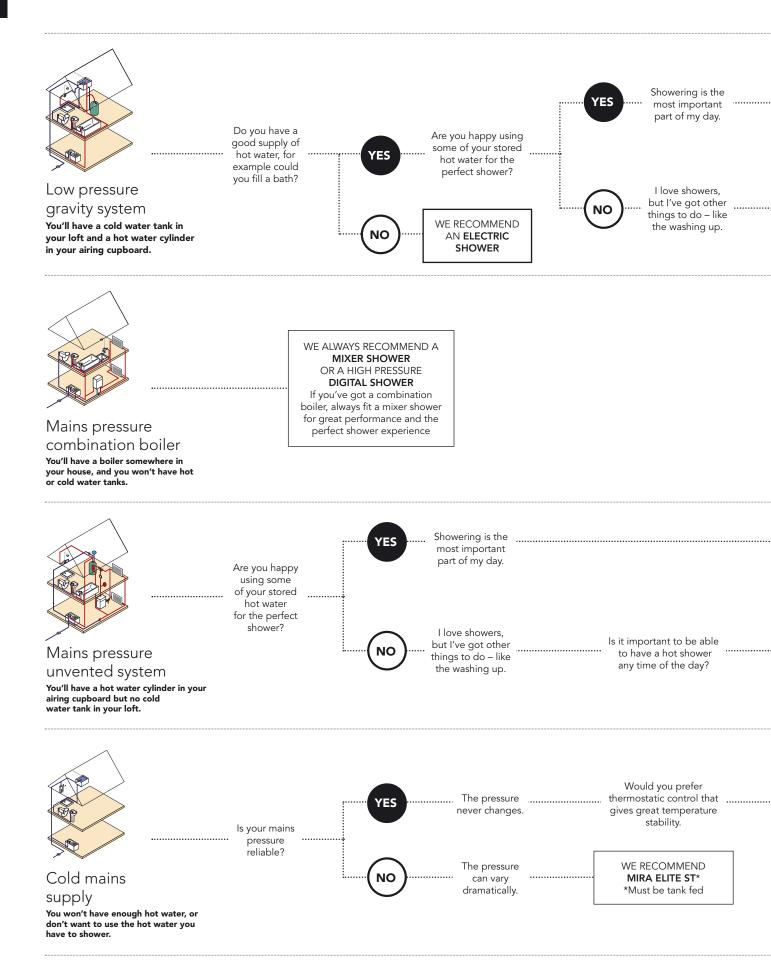
#### Eco showers

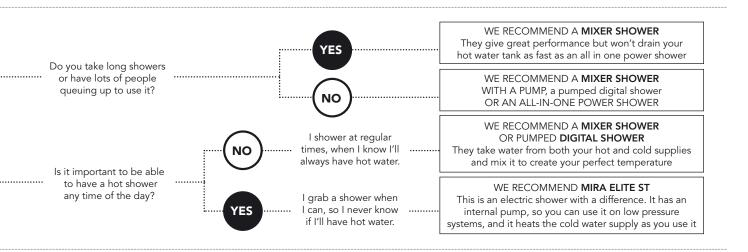
Our eco showers use flow regulators to limit the maximum flow of water, and our eco showerheads uses aerating technology to create the sensation of a normal, drenching flow while using a lot less water. Our eco showerheads are to be used with our mixer showers only.



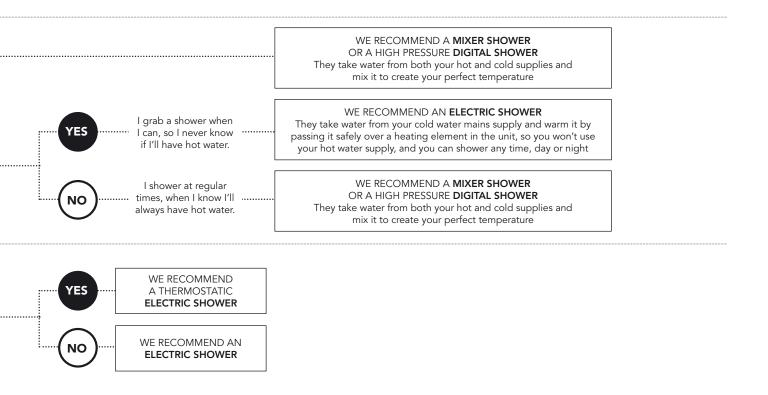
\*If you're replacing an existing electric shower your installer will need to ensure that the installation complies with the latest wiring regulations.

### Step 3: Our shower selector makes choosing easy





### Need more help? Call 0844 571 5000



# Mixers

Mixer showers are ideal if you have lots of stored hot water, and if you have a high pressure system, a mixer shower should give you a more powerful flow than an electric one.

Mixer showers take water from your hot and cold supplies and mix them to create the perfect temperature. Most Mira mixers work on all the common UK water systems, but it's important to check before installation. If you have a low pressure system, you can boost the flow by adding a Mira shower pump.

#### Mira Magni-flo™

Make your showering experience the very best it can be with our revolutionary **Mira Magni-flo™** technology.

Our unique, patented **Mira Magni-flo™** technology really sets our mixer showers apart. The revolutionary design provides up to 3 times\* more water flow, even at low pressure. Making Mira mixers the most powerful mixers available in the UK today.

To experience the power of our **Mira Magni-flo™** technology, watch our video on the Mixer showers section of our website.

\*When tested under identical conditions against a range of similar mixes at 0.1 bar pressure, which is normal in homes with low pressure. Results show that mixers with Mira Magni-flo™ can give up to 3 times more flow than mixers from other shower companies.

#### Overview - mixer showers

We've got a wide range of designs to choose from. Some of these designs are available in different configurations – EV, BIR, BIV, ER and ERD, so you can choose the style and configuration to suit you.

#### Valve types explained



#### BIR

The controls and showerhead are both built into the wall. There's no hose or slide bar, so your shower has a minimalist look.



#### BIV built-in variable

built into the wall for a smart, clean finish. The shower comes with a showerhead, hose, right-angled hose connector, clamp bracket and slide bar. Some models have a soap dish too



#### ER ..

The shower control and showerhead and both mounted on the wall on a single riser bar.



#### ERD exposed rigid

The shower control and showerhead are both mounted on the wall on a single riser bar. The shower also has a second adjustable



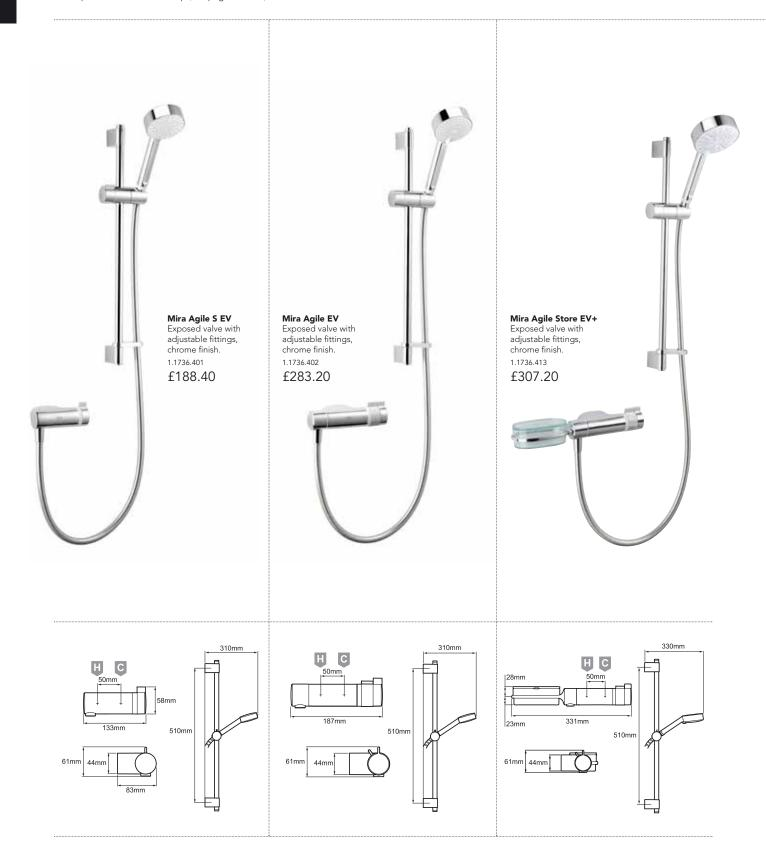


### Mira Agile

A neat, contemporary shower with a smooth, easy to clean form.

#### **Product features**

- Flush to wall unibody design eliminates conventional plumbing fixings
- Separate temperature and flow controls (excludes Agile S EV which has one single control for on/off and temperature)
- ullet Mira Magni-flo $^{\scriptscriptstyle{\mathsf{TM}}}$  gives up to 3 times more flow than similar mixer showers even at low pressure
- Revolutionary new installation system with 50mm pipe centres for quick and easy installation
- $\bullet$  Compatible with Mira Agile plug-in accessories (excludes Agile S EV)
- Complements Mira Evolve tap (see page 118-119)



### SUITABLE



SPRAY TYPES









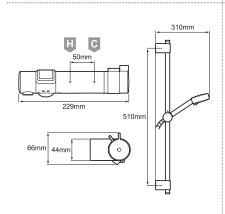


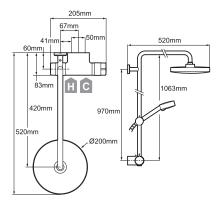


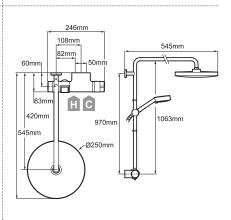














### Mira recommends...

### contemporary yet luxurious.

Make your modern bathroom complete with the elegant features below. Each is stunningly streamlined, and perfect with the Mira Agile ERD shower. Together their contemporary designs will complete the neat and minimal look beautifully.

**The Mira Agile ERD** mixer shower not only looks contemporary and simple, but is simple to clean too.

The Mira Flight Safe Trays range is non-slip, non-chip and uses revolutionary BioCote® technology to reduce bacteria.

**The Mira Leap enclosure** range is high quality in every way, from its screwless installation to its toughened safety glass.

The Mira Evolve Monobloc basin mixer combines pure geometric style with incredible function and prevents everyday build up.



118

The Mira Evolve Monobloc basin mixer combines pure geometric style with incredible function and prevents everyday build up.

108

The Mira Flight Safe tray is non-slip, non-chip and uses revolutionary BioCote® technology to reduce bacteria.



80

The Mira Leap enclosure range is high quality in every way, from its screwless installation to its toughened safety glass.



## Mira Agile Eco

A neat, contemporary shower which delivers a great performance whilst using up to 50% less water.



**SPRAY TYPES** 









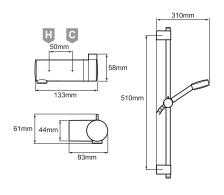
#### **Product features**

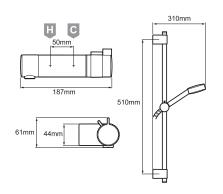
- Flush to wall unibody design eliminates conventional plumbing fixings
- Saves up to 50% more water compared to standard Agile S EV – meets code for sustainable homes requirements, whilst still maintaining performance
- Separate temperature and flow controls
- Revolutionary new installation system with 50mm pipe centres for quick and easy installation
- Compatible with Mira Agile plug-in accessories
- Multi-mode 90mm showerhead with rub-clean nozzles for easy limescale removal
- Minimum pressure required of 0.5 bar











## Mira Agile Accessories

The Mira Agile includes a range of optional accessories. Each one of these unique valve or wall mountable additions takes the showering experience to a completely new level.



### Mira Agile

Sense Module
Digital display showing temperature for precise control. Integrates into the valve, displaying temperature and time, for precise control. 1.1736.421

£100.80



Mira Agile Store Module Multi-function design, with the flexibility of a storage pot and soap dish. Compatible with the Mira Agile mixer shower, or as a stand-alone accessory. 1.1736.417

£62.40



#### Mira Agile

Cleanse Module
High quality handmade
ceramic pumped dispenser. Compatible with the Mira Agile mixer shower, or as a stand-alone accessory. 1.1736.419

£68.40



#### Mira Park

Robust metal construction with chrome finish. Compatible with the Mira Agile mixer shower, or as a stand-alone accessory.

1.1736.420

£50.40

## Mira Adept

 $Combining\ contemporary,\ integrated\ looks\ with\ great\ performance\ and\ optional\ style\ matched\ accessories.$ 

#### **Product features**

- Separate temperature and flow controls
- $\bullet$  Mira Magni-flo  $^{\scriptscriptstyle{\mathrm{M}}}$  gives up to 3 times more flow than similar mixer showers even at low pressure
- Accessories available



### SPRAY TYPES











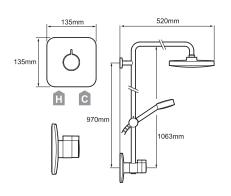


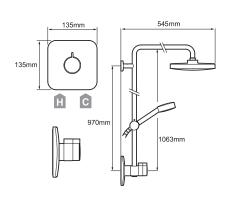












### Mira Adept Eco & Accessories

Combines a stylish, integrated look with great performance to deliver a perfect showering experience whilst using up to 50% less water.

#### **Product features**

- $\bullet$  Saves up to 50% more water compared to standard Adept BIV meets code for sustainable homes requirements, whilst still maintaining performance
- $\bullet$  Separate temperature and flow controls
- Accessories available
- Minimum pressure required of 0.5 bar







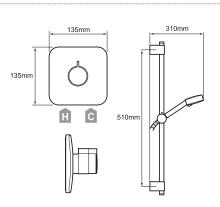














### Mira Adept Cleanse Module

High quality handmade ceramic pumped dispenser. Compatible with Mira Adept BRD models. 1.1736.424

£68.40



Multi-function design, with the flexibility of a storage pot and soap dish. Compatible with Mira Adept BRD models. 1.1736.418

£62.40



### Mira Coda

Intuitive design and great performance.

#### **Product features**

- Maximum temperature stop for increased safety with override for a hotter shower
- Separate temperature and flow controls featuring 'Eco' stop for water saving with override function for a more powerful shower (Coda Pro models only)
- $\bullet$  Cool Shield  $\mbox{\ensuremath{^{\text{\tiny{M}}}}}$  ensures the valve doesn't get hot during showering
- Single spray 9cm showerhead, with rub-clean nozzles for easy limescale removal (Coda Pro models only)
- Complements Mira Comfort tap (see page 116-117)
- Intuitive, integrated diverter allows you to easily divert between the deluge head and handshower (ERD only)

















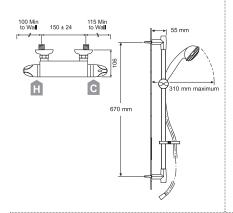


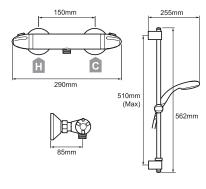


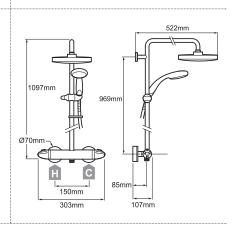
Mira Coda Pro EV Exposed valve with easy fit bar valve system. 1.1836.005 £204.00



Mira Coda Pro ERD Exposed valve with Diverter, chrome finish. 1.1836.006 £396.00







### Mira Silver

Brings both thermostatic temperature and flow control into one simple to use dial.

#### **Product features**

- Maximum temperature stop for increased safety
- One easy to use control for on/off and temperature
- $\bullet$  Mira Magni-flo  $^{\scriptscriptstyle{\mathrm{M}}}$  gives up to 3 times more flow than similar mixer showers even at low pressure
- ullet 4 spray showerhead with rub-clean nozzles, or a fixed single spray showerhead depending

















1.1628.001 £374.40





#### Mira Silver BIR

Built-in valve with fixed showerhead, chrome finish.

1.1628.003

£386.40

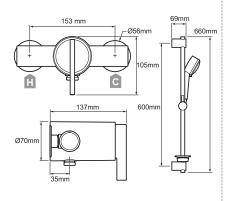


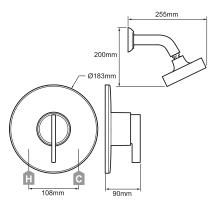
#### Mira Silver BIV

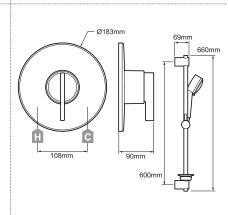
Built-in valve with adjustable fittings, chrome finish.

1.1628.002

£393.60







### Mira Minilite

Half the size of a normal mixer, this compact design helps save space in the bathroom.

#### **Product features**

- One control for on/off and temperature
- ullet Mira Magni-flo  $^{\scriptscriptstyle{\mathsf{TM}}}$  gives up to 3 times more flow than similar mixer showers even at low pressure
- Single spray showerhead with rub-clean nozzles for easy limescale removal
- EV model comes with 110mm pipe centres
- $\bullet$  Optional extended elbows pack is available for existing pipework between 133-153mm





**SPRAY TYPES** 

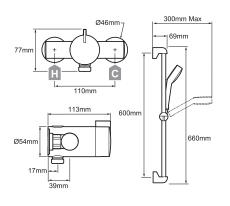


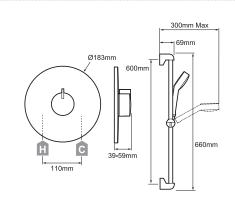












### Mira Minilite Eco

Saves up to 50% more water compared to standard Minilite, yet still delivers great performance.

#### **Product features**

- One control for on/off and temperature
- Approved by the BMA and Waterwise as a water efficient product
- Single spray showerhead with rub-clean nozzles for easy limescale removal
- EV model comes with 110mm pipe centres
- Optional extended elbows pack is available for existing pipework between 133-153mm (minimum pressure required 0.5 bar)









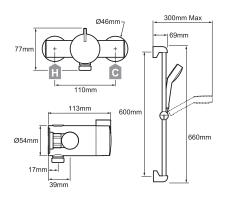


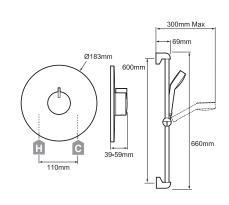


Mira Minilite EV Eco Exposed valve with adjustable fittings and 6L flow regulator, chrome finish. 1.1663.239

£254.40







£267.60

### Mira Miniduo

Half the size of a normal mixer, this compact design helps save space in the bathroom.

#### **Product features**

- Separate temperature and flow controls
- $\bullet$  Mira Magni-flo  $^{\!\scriptscriptstyle{\mathrm{M}}}$  gives up to 3 times more flow than similar mixer showers even at low pressure
- 4 spray showerhead with rub-clean nozzles for easy limescale removal
- EV model comes with 110mm pipe centres


















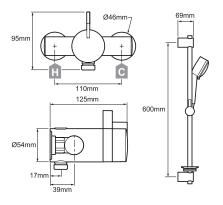


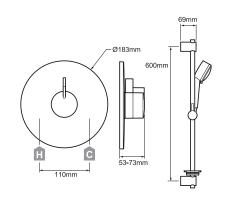




**Mira Miniduo BIV** Built-in valve with adjustable fittings, chrome finish. 1.1663.008

£326.40





### Mira Miniduo Eco

Ecofficient™ technology saves up to 75% water compared to a standard Miniduo, yet still delivers great performance.

#### **Product features**

- Separate temperature and flow controls
- $\bullet$  Approved by the BMA and Waterwise as a water efficient product
- 3 spray Mira Eco showerhead saves up to 75% more water compared to standard Miniduo at 0.5 bar pressure
- EV model comes with 110mm pipe centres
- Optional extended elbows pack is available for existing pipework between 133-153mm





**SPRAY TYPES** 



















#### Mira Miniduo EV with Eco showerhead

Exposed valve with adjustable fittings, chrome finish

1.1663.241

£333.60

#### Mira Miniduo BIR with Eco showerhead

Built-in valve with fixed showerhead, chrome finish.

1.1663.243

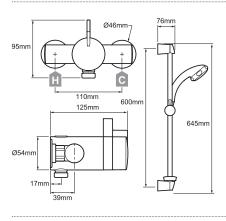
£340.80

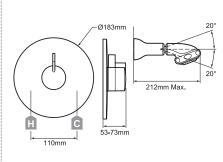
#### Mira Miniduo BIV with Eco showerhead

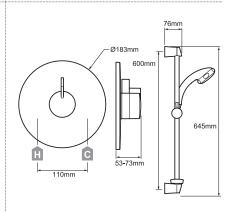
Built-in valve with adjustable fittings,

1.1663.242

£349.20







### Mira Element

Showering simplicity with an easy to use single control.

#### **Product features**

- One single control for on/off and temperature
- $\bullet$  Mira Magni-flo  $^{\scriptscriptstyle{\mathrm{M}}}$  gives up to 3 times more flow than similar mixer showers even at low pressure
- ullet 4 spray showerhead with rub-clean nozzles, or a fixed single spray showerhead depending on choice of model





**SPRAY TYPES** 















1.1656.001

£327.60





#### Mira Element BIR

Built-in valve with fixed showerhead, chrome finish.

1.1656.003

£339.60

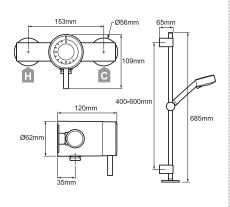


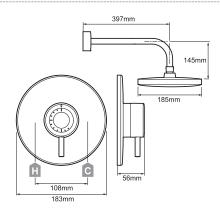
Mira Element BIV

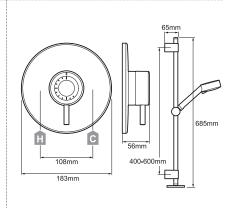
Built-in valve with adjustable fittings, chrome finish.

1.1656.002

£344.40







### Mira Element SLT

The best performing single lever shower on the market.

#### **Product features**

- With 'Lift and Twist' technology, one single lever control for flow and temperature
- Eco flow function uses up to 30% less water
- 5 spray showerhead with rub-clean nozzles, or a fixed single spray showerhead depending on choice of model

#### SUITABLE FOR ALL SYSTEMS



**SPRAY TYPES** 















#### Mira Element SLT EV

Exposed valve with adjustable fittings, chrome finish.

1.1656.011

£390.00





#### Mira Element SLT BIR

Built-in valve with fixed showerhead, chrome finish. 1.1656.013

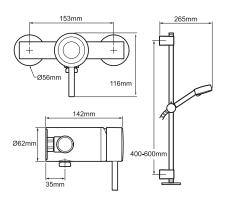
£418.80

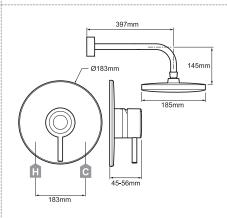


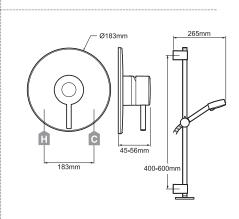
#### Mira Element SLT BIV

Built-in valve with adjustable fittings, chrome finish. 1.1656.012

£405.60







### Mira Discovery

A neat, sleek design with separate temperature and flow controls.

#### **Product features**

- Maximum temperature stop for increased safety
- Separate temperature and flow controls
- Mira Magni-flo $^{\rm m}$  gives up to 3 times more flow than similar mixer showers even at low pressure (excludes Mira Discovery Dual EV)
- 4 spray showerhead with rub-clean nozzles, or a fixed single spray showerhead depending on choice of model



#### Mira Discovery Dual EV

Exposed valve with adjustable fittings, chrome finish. 1.1609.001

£364.80





**Mira Discovery Dual BIR** Built-in valve with fixed showerhead, chrome finish. 1.1609.003

£378.00

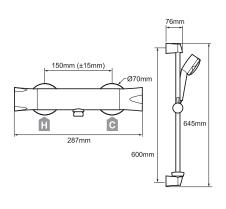


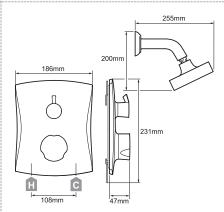
#### Mira Discovery Dual BIV

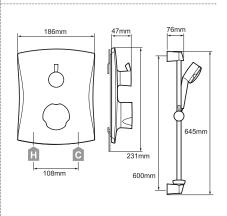
Built-in valve with adjustable fittings, chrome finish.

1.1609.002

£384.00







#### SPRAY TYPES



















### Mira Discovery Concentric EV

Exposed valve with adjustable fittings, chrome finish. 1.1595.001

£412.80





### Mira Discovery Concentric BIR

Built-in valve with fixed showerhead, chrome finish. 1.1595.003

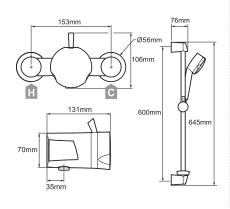
£430.80

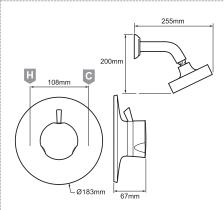


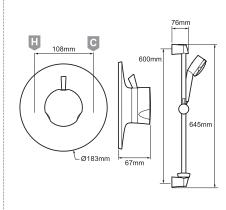
Mira Discovery Concentric BIV Built-in valve with adjustable fittings, chrome finish.

1.1595.002

£436.80







### Mira Discovery & Diverter

A neat, sleek design with the addition of a Diverter valve provides the flexibility to combine it with any two water outlets.

#### **Product features**

- Maximum temperature stop for increased safety
- Two way diverter valve for ultimate versatility
- $\bullet$  Mira Magni-flo  $^{\scriptscriptstyle{\mathrm{M}}}$  gives up to 3 times more flow than similar mixer showers even at low pressure
- Choose a combination of any two water outlets from our selection of overhead showers, hand showers and bath fillers



### Mira Discovery

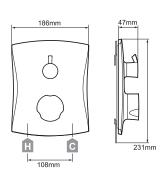
& Diverter
Built-in valve with
Diverter, chrome finish. 1.1691.001

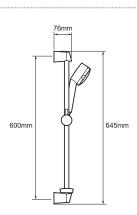
£441.60



Mira Discovery fittings kit Chrome finish. 2.1605.151

£88.80





#### SPRAY TYPES

















Mira Discovery fixed spray showerhead Chrome finish. 1.1595.244 £88.80



Wall mounted bath filler 1.1605.147 £110.40



Overflow bath filler 1.1605.140 £138.00

### Mira Minibelle

The best performing vertical valve technology on the market combined with the unique Mira 360 showerhead.

#### **Product features**

- Separate temperature and flow controls
- $\bullet$  Mira Magni-flo  $^{\scriptscriptstyle{\mathrm{M}}}$  gives up to 3 times more flow than similar mixer showers even at low pressure
- $\bullet$  Cool Shield  $^{\!\scriptscriptstyle{\mathsf{TM}}}$  technology means the valve doesn't get hot during a shower
- ullet Includes the Mira 360 showerhead featuring Flipstream  $^{\!\scriptscriptstyle{\mathrm{TM}}}$  technology 1 flip action, 4 unique sprays





**SPRAY TYPES** 









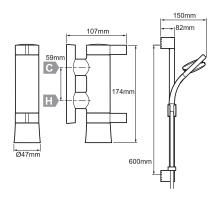






### **Mira Minibelle** Exposed valve with adjustable fittings, chrome finish. 1.1660.016

£430.80



## Mira Myline

The best performing vertical valve technology on the market with a fully integrated shower pole for a streamlined look.

#### **Product features**

- Separate temperature and flow controls
- $\bullet$  Mira Magni-flo  $^{\!\scriptscriptstyle{\mathsf{TM}}}$  gives up to 3 times more flow than similar mixer showers even at low pressure
- Fully integrated shower pole for a streamlined look
- $\bullet$  Cool Shield  $^{\!\scriptscriptstyle{\mathsf{TM}}}$  technology means the valve doesn't get hot during a shower
- ullet Includes the Mira 360 showerhead featuring Flipstream  $^{ inj}$  technology 1 flip action, 4 unique sprays





**SPRAY TYPES** 









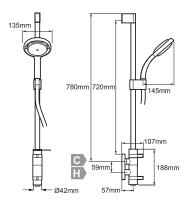






#### Mira Myline Exposed valve with adjustable fittings, chrome finish. 1.1660.017

£438.00



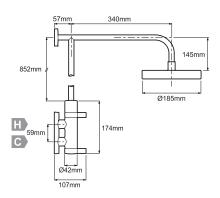
### Mira Miniluxe

The best performing vertical valve technology on the market combined with a rigid riser bar, deluge head and hand held showerhead option.

#### **Product features**

- Separate temperature and flow controls
- Mira Magni-flo™ gives up to 3 times more flow than similar mixer showers even at low pressure
- Cool Shield™ technology means the valve doesn't get hot during a shower
- Single spray 18.5cm deluge showerhead with rub-clean nozzles plus single spray handset
- Divert between the overhead and hand held shower or have both heads on at once, even at low pressure (excludes Mira Miniluxe ER)





### SPRAY TYPES









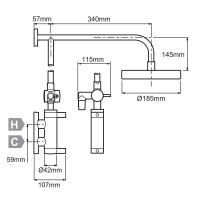




Mira Miniluxe
with diverter ERD
Exposed valve with
rigid riser and diverter,
chrome finish.

1.1660.015

£510.00



### Mira Calibre ER

The thinnest vertical valve on the market with innovative 25mm Mira valve technology and luxurious chrome deluge head.

#### **Product features**

- Separate temperature and flow controls
- $\bullet$  The highest flowing miniature vertical valve on the market
- Luxurious 250mm chrome deluge head
- Innovative slide rail fixing system for increased durability and safety
- ullet Minimum pressure recommended 0.5 bar





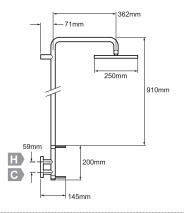












### Mira Calibre EV

The thinnest vertical valve on the market with innovative 25mm Mira valve technology and chrome Mira 360 showerhead.

#### **Product features**

- Separate temperature and flow controls
- The highest flowing minature vertical valve on the market
- ullet Chrome Mira 360 showerhead featuring Flipstream  $^{™}$ technology - 1 flip action, 4 unique sprays
- 1.5m easy clean smooth hose
- Innovative, lever operated clamp bracket for easy height adjustment and slide rail fixing system for increased durability and safety
- Minimum pressure recommended 0.5 bar







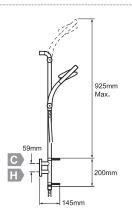












### Mira Select

A great choice for families, combining thermostatic control and great performance even at low pressure.

#### **Product features**

- Maximum temperature stop for increased safety
- Separate temperature and flow controls
- $\bullet$  Mira Magni-flo $^{\rm m}$  gives up to 3 times more flow than similar mixer showers even at low pressure
- 4 spray showerhead with rub-clean nozzles, or a fixed single spray showerhead depending on the model you choose



**SPRAY TYPES** 















£493.20





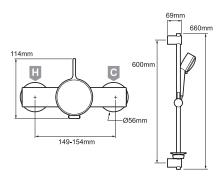
Mira Select BIR Built-in valve with fixed showerhead, chrome finish. 1.1592.007

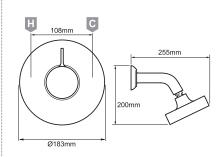
£481.20

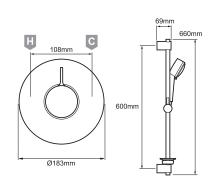


**Mira Select BIV** Built-in valve with adjustable fittings, chrome finish. 1.1592.006

£508.80







### Mira Select Flex

Designed to provide the ultimate flexibility with large easy to use levers and highly visible graphics for extra safety.

### Product features

- Maximum temperature stop for increased safety
- Separate temperature and flow controls
- Developed in conjunction with the RNIB
- Mira Magni-flo $^{\text{m}}$  gives up to 3 times more flow than similar mixer showers even at low pressure
- $\bullet$  Cool Shield  $^{\scriptscriptstyle{\text{TM}}}$  technology means the valve doesn't get hot during a shower
- Fittings kit with Mira Everclear showerhead and a slide bar that can be corner mounted



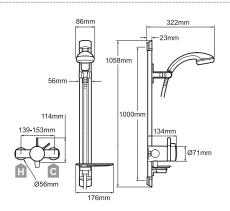












### Mira Excel

The UK's best selling mixer shower and the No.1 choice of the professional installer.

### **Product features**

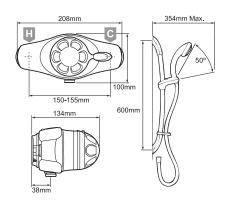
- $\bullet$  Maximum temperature stop for increased safety with override for a hotter shower
- Separate temperature and flow controls
- Numbered temperature dial for set and forget control
- $\bullet$  Mira Magni-flo  $^{\scriptscriptstyle{\text{TM}}}$  gives up to 3 times more flow than similar mixer showers even at low pressure
- 4 spray showerhead

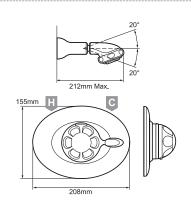






Mira Excel BIR
Built-in valve with
fixed showerhead,
chrome finish.
1.1518.307
£657.60





### SPRAY TYPES

















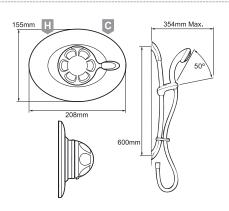


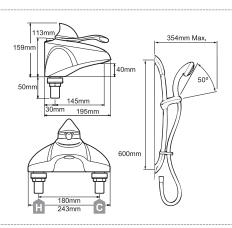


Mira Excel bath shower mixer with adjustable showerhead White/chrome finish.

1.1598.001

£720.00





### Mira Realm

A classic design incorporating a rigid riser bar, large deluge showerhead and hand held shower option.

#### **Product features**

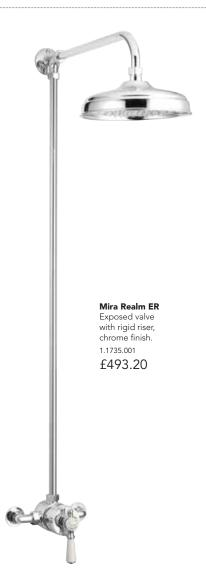
- Maximum temperature stop for increased safety
- $\bullet$  Mira Magni-flo  $^{\text{\tiny{TM}}}$  gives up to 3 times more flow than similar mixer showers even at low pressure
- Complements Mira Virtue tap (see page 128-129)
- Large 21cm deluge head with rub-clean nozzles for easy limescale removal
- One easy to use control for on/off and temperature Divert between the overhead and hand held shower or have both heads on at once, even at low pressure (excludes Mira Realm ER)



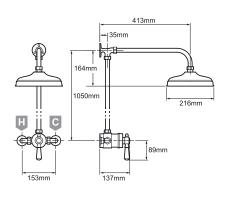


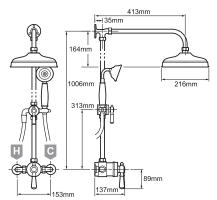












 $<sup>\</sup>star$  0.25 bar minimum pressure required when running both outlets together

 $<sup>\</sup>star$  0.25 bar minimum pressure required when running both outlets together

# Mira Twin Pumps

Domestic twin impeller inlet shower pump simultaneously boosts hot and cold supplies.









# Mira 1.5 bar

Twin Ended Pump
Domestic twin impeller
inlet shower pump used to simultaneously boost hot and cold supplies to a single shower, white/black. 2.1745.001

£192.00



Mira 2.0 bar Twin Ended Pump Domestic twin impeller inlet shower pump used to simultaneously boost hot and cold supplies to a single shower, white/black. 2.1745.002

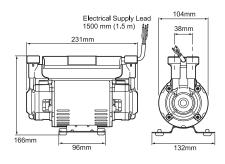
£255.60

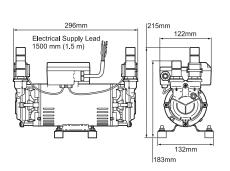




Mira 3.0 bar Twin Ended Pump Domestic twin impeller inlet shower pump used to simultaneously boost hot and cold supplies to the whole bathroom, black/gold. 2.1745.003

£606.00





# Digital

Digital showers, like mixers, take water from hot and cold water supplies and then mix them, creating your ideal temperature.

Our digital showers use separate mixer unit and shower controls. This means you can mount the slim mixer unit away from the shower, like in a loft or under a bath, reducing the amount of pipework. Plus, the shower controls take up very little space, creating an overall streamlined and sophisticated look.

Shower controls don't get more flexible than our wireless controllers featured on pages 50 and 51. Take a look.

#### Warm-up Feature

No need to step in until the temperature is just right thanks to the warm-up feature.

#### Pre-programmable

Set your maximum temperature limit and duration of your shower or bath fill at the touch of a button.

#### Multi-function

Whether you're showering, filling a bath or a combination of both... the choice is yours.

### **Digital Display**

The digital clock display and shower timer ensure that you'll never be late again.

#### Eco Mode

Conserve water and make a saving with the Eco setting.

The 3 parts that make up a digital shower with wireless control.





WIRELESS SHOWER CONTROL







### Mira Platinum

Beautifully designed and easy to use, this wireless digital shower has got it all - innovation and great looks.

#### **Product features**

- Separate temperature and flow controls
- Maximum temperature setting for increased safety
- Programmable functions: warm-up mode, clock display and Eco setting
- Additional wireless controller available, enables control from a second location
- Includes Mira 360 showerhead 1 flip action, 4 unique sprays







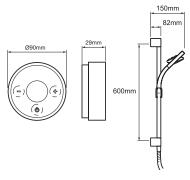


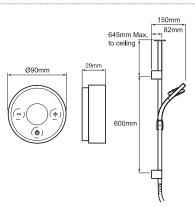














### Mira Platinum Dual

The ultimate in luxury showering technology with the added benefit of being able to divert between the overhead and separate hand shower or have both on at once.

#### **Product features**

- Separate temperature and flow controls
- Maximum temperature setting for increased safety
- Programmable functions: warm-up mode, clock display, Eco setting and bath fill mode
- Additional wireless controller available, enables control from a second location
- Includes luxurious 250mm chrome deluge head and Mira 360 showerhead - 1 flip action, 4 unique sprays
- Also available without fittings so you can use your existing fittings or add a bath filler
- You can teach the bath filler how long to run for to reach the right water depth and temperature in the bath







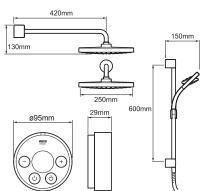


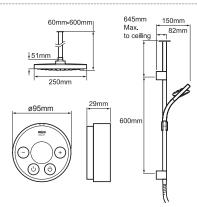














# One day all showers will be like this.

With their many pre-programmable features, our stylish wireless controllers give you ultimate control of your shower.



Mira Platinum Dual Wireless Shower Control (Rotate to adjust flow rate)



Mira Vision Dual Wireless Shower Control (Full push button control)

### Mira Vision

Beautifully designed and easy to use, this wireless digital shower has got it all – innovation and great looks.

#### **Product features**

- Separate temperature and flow controls
- Maximum temperature setting for increased safety
- Programmable functions: warm-up mode, clock display and Eco setting
- Additional wireless controller available, enables control from a second location
- Includes Mira 360 showerhead 1 flip action, 4 unique sprays





**SPRAY TYPES** 







Mira Vision

Surface mounted model, ceiling fed digital shower, chrome finish.

High pressure

1.1797.001

Pumped

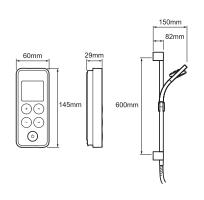
1.1797.002

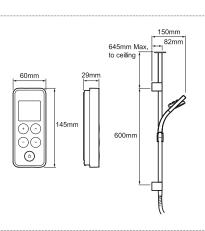
£765.60

£704.40









### Mira Vision Dual

The ultimate in luxury showering technology with the added benefit of being able to divert between the overhead and separate hand shower or have both on at once.





SPRAY TYPES









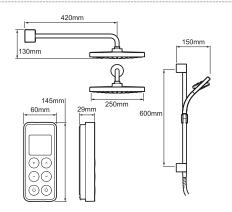
#### **Product features**

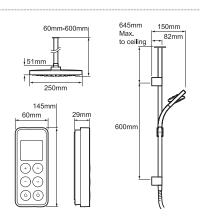
- Separate temperature and flow controls
- Maximum temperature setting for increased safety
- Programmable functions: warm-up mode, clock display, Eco setting and bath fill mode
- Additional wireless controller available, enables control from a second location
- Includes luxurious 250mm chrome deluge head and Mira 360 showerhead - 1 flip action, 4 unique sprays
- Also available without fittings so you can use your existing fittings or add a bath filler
- You can teach the bath filler how long to run for to reach the right water depth and temperature in the bath











### Mira Vision Flex

Easy to operate, Mira Vision Flex offers precise temperature control with an extra long, easy glide slide bar and a two metre hose for greater flexibility.

#### **Product features**

- Separate temperature and flow controls
- Maximum temperature setting for increased safety
- Programmable functions: warm-up mode, clock display and Eco setting
- Additional wireless controller available, enables control from a second location

• Easy glide, extra long slide bar with friction clamp bracket for easy height adjustment, also includes an extra showerhead holder for additional height positioning







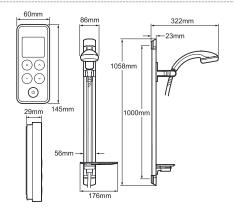
















# **Electrics**

Our electric showers are packed with exclusive innovations, advanced technology and clever safety features.

All of our Mira electric showers use our unique and patented **Mira Clearscale<sup>TM</sup>** technology, which is proven to reduce the build up of limescale by up to 50%. This means your incredible Mira experience will last and last. Discover more by watching our video on the Electric showers section of our website.

A big advantage of electric showers generally, is that they don't use any stored water at all. They only use water from your mains cold water supply, making them a great choice for most homes. They heat the water when you turn the shower on, passing it over a built-in heating element, similar to how a kettle works.

All Mira electric showers are so economical with water that they meet the stringent standards of the Bathroom Manufacturers' Association (BMA). Just another thing that will make your showering experience even more satisfying.

### Key technologies

Mira Clearscale™ incorporates DualElement™, phased shutdown and rub-clean nozzles.
This reduces limescale by 50% so your shower performs better and lasts longer.

Mira Sensi-flo™ helps prevent scalding if there's a drop in water pressure or if the showerhead or hose becomes blocked.

Mira Opti-flo™ gives you a wider range of flow rate so you can enjoy the full power of the shower. Ideal in the summer months when incoming water temperature is higher.

Mira DualElement™ the heater tank runs at cooler temperatures ensuring constant power throughout the element. This reduces 'hot spots' where limescale tends to accumulate.

Mira Airboost™ gives you a greater flow for a greater sensation, without using more water. Air alone boosts the power of your shower by 30%.

### UK and Ireland kW conversions

240v (UK)	230v (Ireland)
7.5kW	6.9kW
8.5kW	7.8kW
9.0kW	8.2kW
9.5kW	8.7kW
9.8kW	9.0kW
10.8kW	9.9kW

### Mira Vie

A contemporary, affordable, long lasting shower.

### **Product features**

- $\bullet$  Pressure stabilised temperature control maintains selected showering temperature
- Separate power and temperature controls with push button on/off
- Eco setting designed to save water and energy
- $\bullet \ \mathsf{Clearscale^{\mathsf{TM}}} \ \mathsf{technology} \ \mathsf{cuts} \ \mathsf{limescale} \ \mathsf{by} \ \mathsf{50\%} \ \mathsf{for} \ \mathsf{a} \ \mathsf{better} \ \mathsf{performing}, \ \mathsf{longer} \ \mathsf{lasting} \ \mathsf{shower}$
- $\bullet$  Single spray showerhead with rub-clean nozzles for easy limescale removal

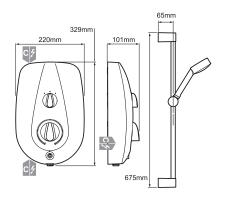












### Mira Jump

Stylish and easy to fit, Jump is designed to replace any existing electric shower.

### **Product features**

- Pressure stabilised temperature control maintains selected showering temperature
- Separate power and temperature controls with push button on/off
- Eco setting designed to save water and energy
- Clearscale™ technology cuts limescale by 50% for a better performing, longer lasting shower
- 4 spray showerhead with rub-clean nozzles for easy limescale removal

### SPRAY TYPES







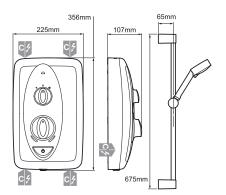




Mira Jump

Electric shower, white/chrome finish.

7.5kW 1.1788.477 £212.40 8.5kW 1.1788.010 £212.40 9.5kw 1.1788.011 £214.80 10.8kw 1.1788.012 £230.40



### Mira Sport

The UK's best selling electric shower. Reliable, easy to fit and easy to use.

#### **Product features**

- selected showering temperature consistent
- Separate power and temperature controls with a push button on/off
- $\bullet$  Sensi-flo  $^{\scriptscriptstyle{\mathsf{TM}}}$  helps prevent scalding in the event of a loss of water pressure or if the showerhead or hose becomes blocked
- Advanced pressure stabilised temperature control keeps • Clearscale™ technology cuts limescale by 50% for a better performing, longer lasting shower
  - $\bullet$  Opti-flo  $^{\scriptscriptstyle{\mathsf{TM}}}$  optimises flow throughout the year
  - Phased shutdown flushes hot water from the tank to make it safe for the next user
  - Large 110mm 4 spray showerhead with rub-clean nozzles for easy limescale removal

### **SPRAY TYPES**



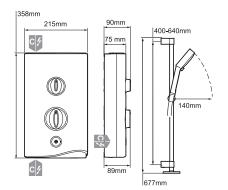








Mira Sport Electric shower, white/chrome finish. 7.5kW 1.1746.001 £312.00 9.0kW 1.1746.002 £344.40 9.8kW 1.1746.003 £368.40 10.8kW 1.1746.004 £380.40



# Mira Sport Multi-fit™

The ultimate retrofit. Sport Multi-fit $^{\text{\tiny{M}}}$  will retrofit over more products than any other electric shower on the market.

# COLD



**SPRAY TYPES** 



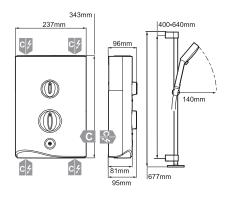




#### **Product features**

- Advanced pressure stabilised temperature control keeps selected temperature consistent
- Separate power and temperature controls with a push button on/off
- Sensi-flo™ helps prevent scalding in the event of a loss of water pressure or if the showerhead or hose becomes blocked
- $\bullet \ \mbox{Clearscale} \ ^{\mbox{\tiny M}} \ \mbox{technology cuts limescale by } 50\%$
- $\bullet$  Opti-flo  $^{\scriptscriptstyle{\mathsf{TM}}}$  optimises flow throughout the year
- Phased shutdown flushes hot water from the tank to make it safe for the next user
- Large 110mm 4 spray showerhead with rub-clean nozzles for easy limescale removal
- Accepts pipework and cables from the left or right





# Mira Sport Thermostatic

Ultimate temperature control with the reassurance of thermostatic technology.

#### **Product features**

- Separate power and temperature controls with a push button on/off
- Sensi-flo™ helps prevent scalding in the event of a loss of water pressure or if the showerhead or hose becomes blocked
- Clearscale<sup>™</sup> technology cuts limescale by 50% for a better performing, longer lasting shower
- $\bullet$  Opti-flo  $^{\scriptscriptstyle{\mathsf{M}}}$  optimises flow throughout the year
- Phased shutdown flushes hot water from the tank to make it safe for the next user
- Large 110mm 4 spray showerhead with rub-clean nozzles for easy limescale removal





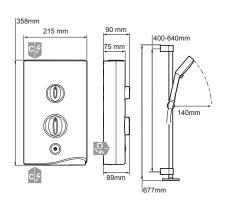












# Mira Sport Max with Airboost™

Mira Sport Max with  $Airboost^{\mathsf{M}}$  is a world first for electric showers. The patented  $Airboost^{\mathsf{M}}$  technology adds air induction to boost showering experience without adding more water.





**SPRAY TYPES** 



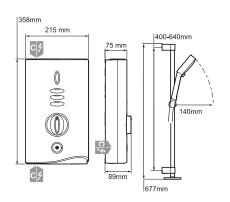




#### **Product features**

- Airboost™ boosts water flow by up to 30%
- Advanced pressure stabilised temperature control keeps your selected showering temperature consistent
- Separate power and temperature controls with a push button on/off
- Clearscale<sup>™</sup> technology cuts limescale by 50% for a better performing, longer lasting shower
- Sensi-flo<sup>™</sup> helps prevent scalding in the event of a loss of water pressure or if the showerhead or hose becomes blocked
- $\bullet$  Opti-flo  $^{\scriptscriptstyle{\mathsf{TM}}}$  optimises flow throughout the year
- Phased shutdown flushes hot water from the tank to make it safe for the next user





### Mira Elite ST

The choice if your water pressure is too low or erratic for a standard electric or mixer shower.

### TANK FED



**SPRAY TYPES** 







#### **Product features**

- An integrated pump provides a strong and consistent flow, whatever the temperature
- $\bullet \ {\sf Advanced} \ pressure \ stabilised \ temperature \ control \ keeps \ your \ selected \ showering \ temperature \ consistent$
- Separate power and temperature controls with a push button on/off
- Sensi-flo™ helps prevent scalding in the event of a loss of water pressure or if the showerhead or hose becomes blocked
- $\bullet$  Clearscale  $^{\!\scriptscriptstyle \mathsf{M}}$  technology cuts limescale by 50% for a better performing, longer lasting shower
- ullet Opti-flo $^{\mathrm{m}}$  optimises flow throughout the year
- Phased shutdown flushes hot water from the tank to make it safe for the next user



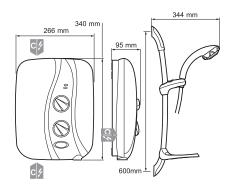
### Mira Elite ST

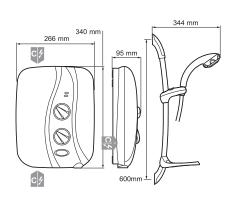
Electric shower, white/chrome finish.

9.8kW 1.1563.230 £466.80 10.8kW 1.1563.721 £495.60



Mira Elite ST
Electric shower,
satin/chrome finish.
9.8kW 1.1674.001
£510.00





### Mira Orbis

A sleek design with a stylish backlit digital temperature and time display.

### **Product features**

- Maximum temperature limit for increased safety
- Push button on/off
- Back-lit digital temperature and time display
- $\bullet$  Sensi-flo  $\!\!\!^{\scriptscriptstyle{\mathsf{M}}}$  helps prevent scalding in the event of a loss of water pressure or if the showerhead or hose becomes blocked
- $\bullet$  Clearscale  $^{\!\scriptscriptstyle\mathsf{TM}}$  technology cuts limescale by 50% for a better performing, longer lasting shower
- 4 spray showerhead with rub-clean nozzles for easy limescale removal

#### SPRAY TYPES











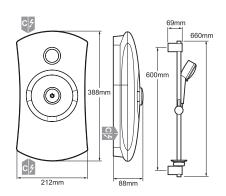




Mira Orbis Electric shower, white/chrome finish.

9.8kW 1.1647.002

£482.40



### Mira Escape

Up-to-the-minute design mixed with thermostatic technology.

#### **Product features**

- Maximum temperature limit for increased safety
- Separate power and temperature controls with a push button on/off
- ullet Sensi-flo $^{\mathrm{m}}$  helps prevent scalding in the event of a loss of water pressure or if the showerhead or hose becomes blocked
- ullet Clearscale  $^{\mathbb{M}}$  technology cuts limescale by 50% for a better performing, longer lasting shower
- $\bullet$  Phased shutdown flushes hot water from the tank to make it safe for the next user
- 4 spray showerhead with rub-clean nozzles for easy limescale removal



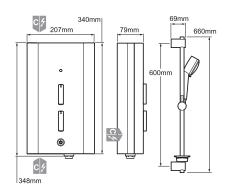












### Mira Azora

Simple frosted glass fascia complemented by smooth chrome features and combined with thermostatic technology.

- Product features
   Separate power and temperature controls with a push button on/off
- Sensi-flo<sup>™</sup> helps prevent scalding in the event of a loss of water pressure or if the showerhead or hose becomes blocked
- Clearscale™ technology cuts limescale by 50% for a better performing, longer lasting shower
- Phased shutdown flushes hot water from the tank to make it safe for the next user
- 4 spray showerhead with rub-clean nozzles for easy limescale removal
   Large 110mm 4 spray showerhead with rub clean nozzles for easy limescale removal





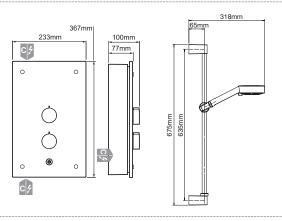












### Mira Galena

Minimal looks in four stylish finishes combined with thermostatic technology.

#### **Product features**

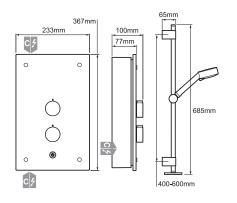
- $\bullet$  Separate power and temperature control with a push button on/off
- Sensi-flo™ helps prevent scalding in the event of a loss of water pressure or if the showerhead or hose become blocked
- $\bullet$  Clearscale  $^{\!\scriptscriptstyle{\mathsf{M}}}$  technology cuts limescale by 50% for a better performing, longer lasting shower
- 5 spray showerhead
- $\bullet$  With rub-clean nozzles for easy limescale removal

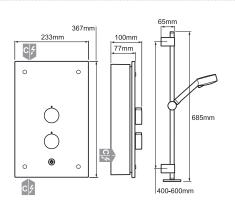


Mira Galena Electric shower, silver glass finish. 9.8kW 1.1634.082 £520.80



Mira Galena Electric shower, black flock finish. 9.8kW 1.1634.083 £547.20





### SPRAY TYPES















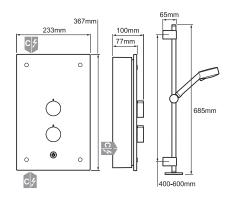


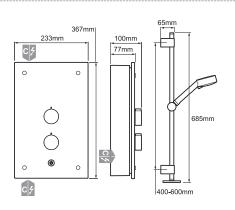


Mira Galena Electric shower, light stone finish. 9.8kW 1.1634.084 £589.20



Mira Galena Electric shower, slate finish. 9.8kW 1.1634.117 £589.20





### Mira Advance ATL

Safe, precise, thermostatically controlled showering for complete peace of mind.

#### **Product features**

- Separate power and temperature controls with a select and forget function
- Adjustable Temperature Limit select your maximum temperature from 8 different settings
- Phased shutdown flushes hot water from the tank to make it safe for the next user
- Tactile raised areas with a large on/off button, backlit buttons and an audible beep to aid navigation
- Easy to use slide bar and friction bracket which can be adjusted with one hand and is wall or corner mountable
- Best in its class for reducing limescale build-up
- 4 spray showerhead with rub-clean nozzles for easy limescale removal





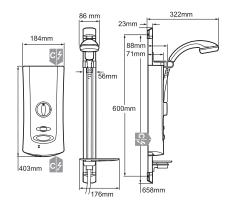












# Mira Advance Low Pressure

Ultimate safety and usability. Precise, thermostatically controlled showering even at low pressure.

#### **Product features**

- Separate power and temperature controls with select and forget function
- Adjustable Temperature Limit select your maximum temperature from 8 different settings
- An integrated pump provides a strong and consistent flow at low pressure (minimum 80mm head pressure)
- Phased shutdown flushes hot water from the tank to make it safe for the next user
- Tactile raised areas with a large on/off button, backlit buttons and an audible beep to aid navigation
- Best in its class for reducing limescale build-up
- Easy to use slide bar and friction bracket which can be adjusted with one hand and is wall or corner mountable
- 4 spray showerhead with rub-clean nozzles for easy limescale removal





**SPRAY TYPES** 

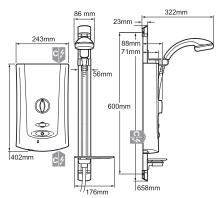












# Mira Advance Flex Extra Wireless

The perfect solution to wetroom floors, the Mira Advance Flex Extra Wireless connects with the Whale Instant Match kit.



**SPRAY TYPES** 







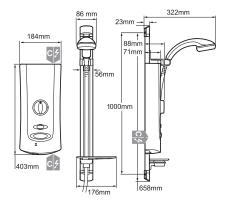




#### **Product features**

- Wireless connection between shower and pump, allowing pump suction to adjust with shower flow rate
- Integral sensors ensure the pump rate matches the
- Adjustable Temperature Limit gives you the option of selecting your preferred maximum temperature from 8 different settings
- With a large, colour contrasted rotary lever, tactile raised areas, a large push on/off button, back-lit buttons and an audible click on the temperature lever
- Extended 1m slide bar and 2m hose for greater flexibility
- 4 spray showerhead with rub-clean nozzles for easy





# Mira Advance ATL Flex

Ultimate safety and usability. So safe and user friendly it's endorsed by the Royal National Institute of the Blind.

### **Product features**

- Separate temperature and flow controls to fine tune your perfect shower
- Adjustable Temperature Limit gives you the option of selecting your preferred maximum temperature from 8 different settings
- Phased shutdown flushes hot water from the tank to make it safe for the next user
- With a large, colour contrasted rotary lever, tactile raised areas, a large on/off button, back-lit buttons and an audible click on the temperature lever
- The easy to use slide bar and friction bracket can be
- 4 spray showerhead with rub-clean nozzles for easy limescale removal





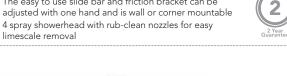
**SPRAY TYPES** 





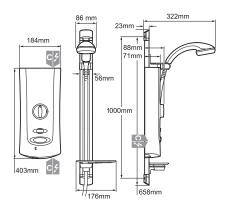








Mira Advance ATL Flex Low Pressure Electric shower, white/chrome finish. 9.0kW - 1.1643.005 £496.80 9.8kW - 1.1643.006 £553.20





# Power

Nothing beats the exhilaration of standing under a truly drenching flow of cleansing water. With an internal pump to boost the flow, these showers deliver this stunning experience every single time.

Power showers mix water from both your hot and cold supplies on low pressure systems to give you your ideal temperature.

If you've got a plentiful supply of hot water in your home, a power shower could be ideal.

If you'd like a powerful flow but would prefer a mixer shower, you can install a separate shower pump - see page 43 to find out more.

### Which temperature control?

There are two different types of temperature control available for power showers:

Manual – your shower will not compensate for changes in the incoming supply of pressure and the shower temperature may change.

Thermostatic gives you great temperature control and is ideal for people who are at risk, such as the very young or elderly.

# Mira Vigour Manual

True invigoration. The perfect blend of performance and price.

# **Product features**

- Maximum temperature stop for increased safety
- Delivers an invigorating 12 litres of water a minute
- Separate temperature and flow controls
- $\bullet$  4 spray showerhead with rub-clean nozzles for easy limescale removal





**SPRAY TYPES** 





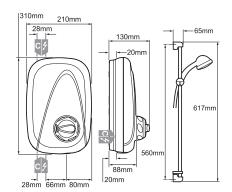




# Mira Vigour

Manual
Power shower,
white/chrome finish.
1.1532.354

£260.40



# Mira Vigour Thermostatic

True invigoration. The perfect blend of performance, price and safety.

# **Product features**

- Maximum temperature stop for increased safety
- Delivers an invigorating 14 litres of water a minute with the reassurance of thermostatic technology
- Separate temperature and flow controls
- ullet 4 spray showerhead with rub-clean nozzles for easy limescale removal





**SPRAY TYPES** 



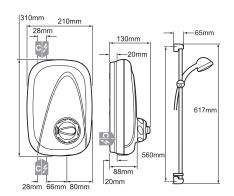












# Mira Event XS Manual

A showering sensation. Brings powerful showering and practical features to your bathroom.

# **Product features**

- Delivers an invigorating 14 litres of water a minute
- Separate temperature and flow controls
- ullet 4 spray showerhead with rub-clean rubber nozzles for easy limescale removal





**SPRAY TYPES** 

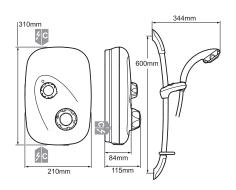








Mira Event XS Manual Power shower, white/chrome finish. 1.1532.003 £430.80



# Mira Event XS Thermostatic

Bursting with performance. Brings safe, powerful showering and practical features to your bathroom.

# LOW



**SPRAY TYPES** 





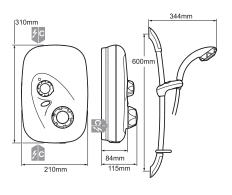


# **Product features**

- $\bullet$  With a special 'flow boost' feature to deliver an invigorating 16 litres of water a minute
- Separate temperature and flow controls
- Select and forget control
- ullet 4 spray showerhead with rub-clean rubber nozzles for easy limescale removal



Mira Event XS
Thermostatic
Power shower,
white/chrome finish.
1.1532.002
£606.00



# Enclosures

Our Mira Leap enclosures have been produced to the highest possible standard, and designed to make a stylish statement in any bathroom.

At Mira, we don't just aim for perfection with the shower itself, but with everything that surrounds it. So for our Mira Leap enclosures and bathscreens, we thought about every single detail. Developed to the highest possible quality standards, Mira leap has strong lines, neat surfaces and invisible fixings, resulting in a stylish, contemporary aesthetic both inside and outside the enclosure. With a wide range of both doors, panels and walk-in options, there is a Mira Leap to suit any bathroom in need of an upgrade. The operation of Mira Leap is as slick as it is aesthetic, with premium double rollers and precision engineered hinges producing a consistently smooth action and feel. With a Mira lifetime guarantee, peace of mind is assured for many years to come.


# Key technologies

**CleanCoat®** glass coating technology and cleverly hidden mechanisms make each of our Mira Leap enclosures incredibly easy to clean.

**'Twist & Lock'** is an installation system unique to Mira, removing the need to drill through the door and wall to attach fixtures, saving both time and effort. And because the fixtures are hidden, they don't interrupt the smooth finish of the enclosure.









# Mira Leap pivot door

These elegant frameless doors pivot on discreet hinges enabling part of the door to open into the enclosure, helping save space in your bathroom.

#### **Product features**

- Reversible doors with twin chrome handles
- 6mm toughened safety glass with CleanCoat® glass coating technology
- 30mm adjustment on each wall jamb for uneven walls
- Adjustable pivot blocks and twin ball catches
- $\bullet$  No visible fixings or screwcaps for a clean & uncluttered look
- Patented 'Twist and Lock' screwless installation system
- Height from top of tray: 1900mm
- Lifetime guarantee

### DETAILS













# **Configuration options**

Pivot door



760 x 700 / 760 / 800 / 900mm 800 x 700 / 760 / 800 / 900mm 900 x 700 / 760 / 800 / 900mm 1200 x 700 / 760 / 800 / 900mm 1000 x 700 / 760 / 800 / 900mm

# **Dimensions & tray compatibility**

All sizes are in mm	1								
Mira Leap pivot door	Size	Glass	Glass thickness	Frame adjustment (ALCOVE)	Frame adjustment (CORNER)	Door opening	Flight tray compatibility	Flight Low tray compatibility	Price
1.1857.244	760	Clear	6mm	710-770mm	729-759mm	492mm	760 x 760	760 x 760	£396.00
1.1857.245	800	Clear	6mm	750-810mm	769-799mm	532mm	800 x 800	800 x 800	£408.00
1.1857.246	900	Clear	6mm	850-910mm	869-899mm	632mm	900 x 900	900 x 900	£426.00
							900 x 760	900 x 760	
1.1857.247	1000	Clear	6mm	950-1010mm	969-999mm	532mm	1000 x 760	1000 x 700	£444.00
							1000 x 800	1000 x 760	
								1000 x 800	
								1000 x 1000	
1.1857.248	1200	Clear	6mm	1150-1210mm	1169-1199mm	532mm	1200 x 760	1200 x 700	£468.00
							1200 x 800	1200 x 760	
							1200 x 900	1200 x 800	
								1200 x 900	
Mira Leap side panels		Combine	side panels with	a door to create a co	rner enclosure (see A	ccessories pages	92-93 for more ir	nformation)	
1.1857.275	700	Clear	6mm	n/a	665-695mm	n/a	n/a	n/a	£228.00
1.1857.276	760	Clear	6mm	n/a	725-755mm	n/a	n/a	n/a	£240.00
1.1857.277	800	Clear	6mm	n/a	765-795mm	n/a	n/a	n/a	£252.00
1.1857.278	900	Clear	6mm	n/a	865-895mm	n/a	n/a	n/a	£276.00



# Mira Leap sliding door

Delivering exceptionally smooth operation & feel and superior functionality without any compromise on floor space.

#### **Product features**

- Reversible doors with twin chrome handles
- 6mm toughened safety glass with CleanCoat  $^{\! 8}$  glass coating technology
- 30mm adjustment on each wall jamb for uneven walls
- Premium, quick release double rollers for quality feel and operation
- $\bullet$  No visible fixings or screwcaps for a clean & uncluttered look
- $\bullet$  Patented 'Twist and Lock' screwless installation system
- Height from top of tray: 1900mm
- Lifetime guarantee

## DETAILS





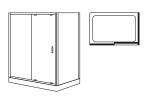






# **Configuration options**

Sliding door



1000 x 700 / 760 / 800 / 900mm 1100 x 800mm 1200 x 700 / 760 / 800 / 900mm 1400 x 700 / 760 / 800 / 900mm



# **Dimensions & tray compatibility**

Mira Leap sliding door	Size	Glass	Glass thickness	Frame adjustment (ALCOVE)	Frame adjustment (CORNER)	Door opening	Flight tray compatibility	Flight Low tray compatibility	Price
1.1857.252	1000	Clear	6mm	950-1010mm	969-999mm	360mm	1000 x 760	1000 x 700	£486.00
							1000 x 800	1000 x 760	
								1000 x 800	
1.1857.253	1100	Clear	6mm	1050-1110mm	1069-1099mm	410mm	n/a	1100 x 800	£498.00
1.1857.254	1200	Clear	6mm	1150-1210mm	1169-1199mm	460mm	1200 x 760	1200 x 700	£510.00
							1200 x 800	1200 x 760	
							1200 x 900	1200 x 800	
								1200 x 900	
1.1857.255	1400	Clear	6mm	1350-1410mm	1369-1399mm	560mm	1400 x 800	1400 x 700	£552.00
								1400 x 760	
								1400 x 800	
								1400 x 900	
Mira Leap side panels		Combine	side panels with	a door to create a co	rner enclosure (see A	ccessories pages	92-93 for more in	formation)	
1.1857.275	700	Clear	6mm	n/a	665-695mm	n/a	n/a	n/a	£228.00
1.1857.276	760	Clear	6mm	n/a	725-755mm	n/a	n/a	n/a	£240.00
1.1857.277	800	Clear	6mm	n/a	765-795mm	n/a	n/a	n/a	£252.00
1.1857.278	900	Clear	6mm	n/a	865-895mm	n/a	n/a	n/a	£276.00

# Mira Leap double sliding door

A stylish bath replacement option designed to help meet the needs of multi-generational households without any compromise on floor space.

#### **Product features**

- Double doors with twin chrome handles
- 6mm toughened safety glass with  $CleanCoat^{\otimes}$  glass technology
- 30mm adjustment on each wall jamb for uneven walls
- Premium, quick release double rollers for quality feel and operation
- $\bullet$  No visible fixings or screwcaps for a clean & uncluttered look
- Patented 'Twist and Lock' screwless installation system
- Height from top of tray: 1900mm
- Lifetime guarantee

## DETAILS





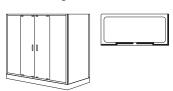






# **Configuration options**

Double Sliding door



1500 x 700 / 760mm 1600 x 700 / 760 / 900mm 1700 x 700 / 760 / 900mm



# **Dimensions & tray compatibility**

All sizes are in mm		ŧ	ŧ	:		ŧ	:	ī	:
Mira Leap double sliding doors	Size	Glass	Glass thickness	Frame adjustment (ALCOVE)	Frame adjustment (CORNER)	Door opening	Flight tray compatibility	Flight Low tray compatibility	Price
1.1857.289	n/a	Clear	6mm	n/a	n/a	516	n/a	n/a	£381.60
Mira Leap double sliding door panels									
1.1857.256	1500	Clear	6mm	1450-1510mm	1469-1499mm	n/a	n/a	1500 x 700	£348.00
								1500 x 760	
1.1857.257	1600	Clear	6mm	1550-1610mm	1569-1599mm	n/a	n/a	1600 x 700	£366.00
								1600 x 760	
								1600 x 900	
1.1857.258	1700	Clear	6mm	1650-1710mm	1669-1699mm	n/a	n/a	1700 x 700	£384.00
								1700 x 760	
								1700 x 900	
Mira Leap side panels	Comb	oine side panels v	vith double slider	panels and doors to	create a corner enclo	sure (see Access	ories pages 92-	93 for more inform	nation)
1.1857.275	700	Clear	6mm	n/a	665-695mm	n/a	n/a	n/a	£228.00
1.1857.276	760	Clear	6mm	n/a	725-755mm	n/a	n/a	n/a	£240.00
1.1857.277	800	Clear	6mm	n/a	765-795mm	n/a	n/a	n/a	£252.00
1.1857.278	900	Clear	6mm	n/a	865-895mm	n/a	n/a	n/a	£276.00

# Mira Leap bi-fold door

This minimalist, inward opening space saving enclosure combines exceptionally smooth operation and feel with superior functionality and discreet, sleek looks.

#### **Product features**

- Reversible doors with twin chrome handles
- 6mm toughened safety glass with CleanCoat® glass coating technology
- Totally discreet hinge design and premium double rollers for quality operation
- 30mm adjustment on each wall jamb for uneven walls
- Patented 'Twist and Lock' screwless installation system
- No visible fixings or screwcaps for a clean & uncluttered look
- Height from top of tray: 1900mm
- Lifetime guarantee

### DETAILS





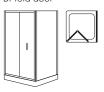






# **Configuration options**

Bi-fold door



760 x 700 / 760 / 800 / 900mm 800 x 700 / 760 / 800 / 900mm 900 x 700 / 760 / 800 / 900mm 1200 x 700 / 760 / 800 / 900mm 1000 x 700 / 760 / 800 / 900mm



# **Dimensions & tray compatibility**

All sizes are in mm									
Mira Leap bi-fold doors	Size	Glass	Glass thickness	Frame adjustment (ALCOVE)	Frame adjustment (CORNER)	Door opening	Flight tray compatibility	Flight Low tray compatibility	Price
1.1857.279	760	Clear	6mm	710-770mm	729-759mm	448mm	760 x 760	760 x 760	£468.00
1.1857.280	800	Clear	6mm	750-810mm	769-799mm	480mm	800 x 800	800 x 800	£474.00
1.1857.281	900	Clear	6mm	850-910mm	869-899mm	591mm	900 x 900	900 x 900	£492.00
							900 x 760	900 x 760	
1.1857.282	1000	Clear	6mm	950-1010mm	969-999mm	679mm	1000 x 760	1000 x 700	£510.00
							1000 x 800	1000 x 760	
								1000 x 800	
								1000 x 1000	
Mira Leap side panels		Combine	side panels with	a door to create a co	rner enclosure (see A	ccessories pages	92-93 for more ir	nformation)	
1.1857.275	700	Clear	6mm	n/a	665-695mm	n/a	n/a	n/a	£228.00
1.1857.276	760	Clear	6mm	n/a	725-755mm	n/a	n/a	n/a	£240.00
1.1857.277	800	Clear	6mm	n/a	765-795mm	n/a	n/a	n/a	£252.00
1.1857.278	900	Clear	6mm	n/a	865-895mm	n/a	n/a	n/a	£276.00

# Mira Leap quadrant

The Mira Leap quadrant enclosure will curve beautifully around the corner of any bathroom helping make the most of the space available.

#### **Product features**

- Double doors with twin chrome handles
- 6mm toughened safety glass with CleanCoat® glass coating technology
- Premium quick release double rollers for quality feel and operation

- 30mm adjustment on each wall jamb for uneven walls
- $\bullet$  Patented 'Twist and Lock' screwless installation system
- No visible fixings or screwcaps for a clean & uncluttered look
- Height from top of tray: 1900mm
- Lifetime guarantee

## DETAILS







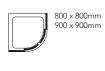




# **Configuration options**







#### Quadrant extended door





1000 x 800mm 1200 x 800mm 1200 x 800mm



# **Dimensions & tray compatibility**

All sizes are in mn	n										
Mira Leap quadrant panels	Size	Glass	Glass thickness	Frame adjustment (ALCOVE)	Frame adjustment (CORNER)	Door opening	Fight tray compatibility	Flight Low tray compatibility	Price		
1.1857.260	800 x 800	Clear	6mm	769-798mm	n/a	400mm	800 Quad	800 Quad	£324.00		
1.1857.261	900 x 900	Clear	6mm	868-898mm	n/a	500mm	900 Quad	900 Quad	£354.00		
1.1857.262	1000 x 800	Clear	6mm	968-998mm	768-798mm	450mm	1000 x 800 Quad	1000 x 800 Quad	£354.00		
1.1857.263	1200 x 800	Clear	6mm	1169-1198mm	768-798mm	450mm	1200 x 800 Quad	1200 x 800 Quad	£378.00		
1.1857.264	1200 x 900	Clear	6mm	1170-1198mm	868-898mm	500mm	1200 x 900 Quad	1200 x 900 Quad	£390.00		
Mira Leap quadrant doors	Quadrant doors must be combined with quadrant panels to create a complete unit										
1.1857.259	n/a	Clear	6mm	n/a	n/a	n/a	n/a	n/a	£354.00		

# Mira Leap pentagon

The Mira Leap pentagon enclosure fits neatly into the corner of a bathroom making them the perfect option when space is limited in your bathroom.

#### **Product features**

- Combine pentagon panels with either a 760mm bi-fold or pivot door to complete your enclosure
- 6mm toughened safety glass with CleanCoat® glass coating technology
- 30mm adjustment on each wall jamb for uneven walls
- Patented 'Twist and Lock' screwless installation system
- $\bullet$  No visible fixings or screwcaps for a clean & uncluttered look
- Height from top of tray: 1900mm
- Lifetime guarantee

### DETAILS











# **Configuration options**

Pentagon door with pivot door










900 x 900mm

1200 x 900mm











900 x 900mm

1200 x 900mm



# **Dimensions & tray compatibility**

Mira Leap pentagon panels	Size	Glass	Glass thickness	Frame adjustment (ALCOVE)	Frame adjustment (CORNER)	Door opening	Flight tray compatibility	Flight Low tray compatibility	Price
1.1857.250	900 x 900	Clear	6mm	855-885mm	n/a	492mm	900 x 900 Pent	900 x 900 Pent	£390.00
1.1857.251	1200 x 900	Clear	6mm	1155-885mm	n/a	492mm	1200 x 900 Pent	1200 x 900 Pent	£426.00
Mira Leap pivot door		•	•	•	•			•	•
1.1857.244	760	Clear	6mm	n/a	n/a	448mm	900 x 900 Pent	900 x 900 Pent	£396.00
							1200 x 900 Pent	1200 x 900 Pent	
Mira Leap bi-fold door		•	•	•				•	
1.1857.279	760	Clear	6mm	n/a	n/a	492mm	900 x 900 Pent	900 x 900 Pent	£468.00
							1200 x 900 Pent	1200 x 900 Pent	

# Mira Leap walk-in

Sleek and stylish, the smooth elegant curve of the glass panel will sit effortlessly within any bathroom space.

### **Product features**

- Reversible for left or right hand shower trays
- Frameless 5mm toughened safety glass with CleanCoat® glass coating technology
- Frameless panels give contemporary minimal styling
- 15mm wall profile adjustment for uneven walls
- Towel rail on side panel can be installed inside or outside the enclosure
- $\bullet$  No visible fixings or screwcaps for a clean & uncluttered look
- Height from top of tray: 1890mm
- Lifetime guarantee

### **DETAILS**





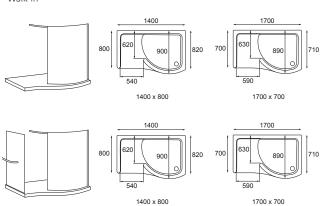






# **Configuration options**

Walk-in





# **Dimensions & tray compatibility**

All sizes are in mi	m								
Mira Leap walk-in panel	Size	Glass	Glass thickness	Frame adjustment (ALCOVE)	Frame adjustment (CORNER)	Door opening	Flight tray compatibility	Flight Low tray compatibility	Price
1.1857.265	1400	Clear	5mm	n/a	n/a	540mm	1400 x 800 walk-in tray	n/a	£594.00
1.1857.267	1700	Clear	5mm	n/a	n/a	590mm	1700 x 700 walk-in tray	n/a	£870.00
Mira Leap walk-in panel with side panel									
1.1857.266	1400 × 800	Clear	5mm	n/a	n/a	540mm	1400 x 800 walk-in tray	n/a	£714.00
1.1857.268	1700 x 700	Clear	5mm	n/a	n/a	590mm	1700 x 700 walk-in tray	n/a	£990.00
Mira Flight walk-in for Leap walk-in p	•	Part No.	Length	Width	Height	Riser conversion kit			
1400 x 800 L/H		400825	1400mm	800mm	80mm	107404	•		
1400 x 80	00 R/H	400826	1400mm	800mm	80mm	107404			
1700 x 70	00 L/H	400821	1700mm	700mm	80mm	107403	103		
1700 x 70	00 R/H	400822	1700mm	700mm	80mm	107403	•		

# Mira Leap wetroom divider panels

Stylish and elegant, delivering a minimalist and luxurious look to any bathroom.

### Product features

- Creates the ultimate wet-room look
- Frameless, 8mm toughened safety glass with CleanCoat® glass coating technology
- Reversible panels
- 29mm wall profile adjustment for uneven walls
- No visible fixings or screwcaps for a clean & uncluttered look
- Adjustable square section bracing bar included
- Wet-room floor anchor kit option included
- Height from top of tray: 1950mm
- Lifetime guarantee

## **DETAILS**



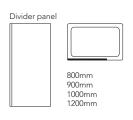









# **Configuration options**











1950mm

750mm 1.1857.269

45° Angled Bracing Bar

1.1857.270 45° Angled Bracing Bar

1.1857.271

45° Angled Bracing Bar

1.1857.272

Straight Bracing Bar

# **Dimensions**

Mira Leap vetroom divider panels	Size	Glass	Glass thickness	Frame adjustment	Wetroom anchor kit	Flight tray compatibility	Flight Low tray compatibility	Price
1.1857.269	800	Clear	8mm	n/a	included		1200 x 700	£354.00
						1200 x 760	1200 x 760	
						1200 x 800	1200 x 800	
_						1200 x 900	1200 x 900	
1.1857.270	900	Clear	8mm	n/a	included		1400 x 700	£384.00
							1400 x 760	
						1400 x 800	1400 x 800	
_				_			1400 x 900	
1.1857.271	1000	Clear	8mm	n/a	included		1400 x 700	£420.00
							1400 x 760	
						1400 x 800	1400 x 800	
							1400 x 900	
							1500 x700	
_	_			_	_	1500 x 760	1500 x 760	
1.1857.272	1200	Clear	8mm	n/a	included		1600 x 700	£468.00
							1600 x 760	
							1500 x 900	
							1700 x 700	
							1700 x 760	
							1700 x 900	



# Mira Leap Accessories

#### **Product features**

- 6mm toughened safety glass with with CleanCoat® glass coating technology
- 30mm adjustment for uneven walls
- Patented 'Twist & Lock' screwless installation system
- No visible fixings or screwacaps for a clean & uncluttered look
- 1900mm high
- Reversible panel
- Lifetime guarantee

## DETAILS



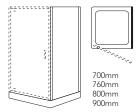






# Side panels

Mira Leap side panels can be combined with any door type from the range to create a corner enclosure.



### **Dimensions**

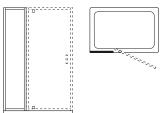
All sizes are in mm

Mira Leap side panels	Size	Glass	Frame adjustment	Door opening	10mm filler kit (if required)	Flight tray compatibility	Flight Low tray compatibility	Price
1.1857.275	700	Clear	665-695	n/a	n/a	n/a	n/a	£228.00
1.1857.276	760	Clear	725-755	n/a	n/a	n/a	n/a	£240.00
1.1857.277	800	Clear	765-795	n/a	n/a	n/a	n/a	£252.00
1.1857.278	900	Clear	865-895	n/a	n/a	n/a	n/a	£276.00

### 400mm inline panel

The Mira Leap inline panel can be combined with any door type from the range to create an extended shower enclosure. A bracing bar is included which must always be attached to an adjacent wall.

# Inline panel



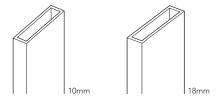
### **Dimensions**

Mira Leap inline panels	Sîze	Glass	Glass thickness	Frame adjustment	Door opening	Flight tray compatibility	Flight Low tray compatibility	Price
1.1857.249	400	Clear	30mm	n/a	n/a	1200 x 760		£276.00
						1200 x 800		
						1200 x 900	1400 x 760	
						1400 x 800	1600 x 760	
-							1700 x 760	

# Mira Leap Accessories

# **Filler sections**

Mira Leap filler sections can be used to extend the width of an enclosure door or side panel by up to 18mm.



# **Dimensions**

Mira Leap filler section	Size	Glass	Frame adjustment (Alcove)	Frame adjustment (Corner)	Flight tray compatibility	Flight Low tray compatibility	Price
1.1857.243	10	n/a	n/a	n/a	n/a	n/a	£26.40
1.1857.242	18	n/a	n/a	n/a	n/a	n/a	£45.60

# Mira bathscreens

The Mira range of bathscreens provides a highly effective and stylish in-bath showering solution, offering complete flexibility and peace of mind when space is at a premium.

Designed with modern, clean lines and a high quality finish, the range includes both single and twin panel bathscreens together with a mini panel option which can be combined with a shower curtain and rail.

## Mira Twin Panel bathscreen

Twin panel



1550 x 900mm

- 1550mm high x 900mm long
- 300mm fixed panel and 600mm hinged panel
- 12mm adjustment for uneven walls

#### **Dimensions**

All sizes are in mm

Twin panel bathscreen	Size	Frame finish option	Glass	Glass thickness	Price
1.1863.004	1550 x 900	Silver	Clear	5mm	£358.80

## Mira Mini Panel

Mini panel



1450 x 300mm

- 1450mm high x 300mm long
- 15mm adjustment for uneven walls

### **Dimensions**

Mini panel bathscreen	Size	Frame finish option	Glass	Glass thickness	Price
1.1863.012	1450 x 300	Silver	Clear	5mm	£142.80



# **Product features**

- $\bullet \ 5 \text{mm semi-frameless toughened safety glass with CleanCoat} \ \text{glass coating technology} \\ \star$
- Wall channel adjustment to cater for uneven walls
- Water tight hinges and seals
- Reversible

\*Mira Mini Panel does not feature CleanCoat® technology.

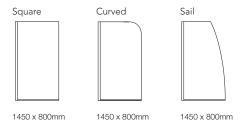
# DETAILS







# **Mira Single Panels**



- 1450mm high x 800mm long
- Hinged square, curved or sail options
- 15mm adjustment for uneven walls
- Swings in or out for easy access and cleaning

# **Dimensions**

Square bathscreen	Size	Frame finish option	Glass	Glass thickness	Price
1.1863.006	1450 x 800	Silver	Clear	5mm	£238.80
Curved bathscreen					
1.1863.008	1450 x 800	Silver	Clear	5mm	£238.80
Sail bathscreen				-	
1.1863.010	1450 x 800	Silver	Clear	5mm	£238.80





# Mira recommends...

# Functional yet beautiful.

If you're thinking about removing your bath and having an enclosure fitted, we have just what you need to replace it beautifully. The products below work together so you can create a wonderful new feature for your bathroom, with everything you could need, without compromising on style or space.

**The Mira Leap 1700 double sliding doors** are beautifully designed with luxury chrome handles, and a smooth exterior.

**The Mira Flight Safe tray** is non-slip, non-chip and uses revolutionary **BioCote®** technology to reduce bacteria.

**The Mira Vision Dual digital shower** is the ultimate in luxury showering technology with its overhead and hand shower in one.

**The Mira Premium Shower** seat has a slim-line design and easily folds away when not needed.



53

The Mira Vision Dual digital shower is the ultimate in luxury showering technology with its overhead and hand shower in one.

108

The Mira Flight Safe tray is non-slip, non-chip and uses revolutionary **BioCote®** technology to reduce bacteria.



138

The Mira Premium Shower seat has a slim-line design and easily folds away when not needed.





Mira Flight shower trays are not only lighter, stronger and easier to fit, they are renowned for leading technology too.

We've brought the Mira Flight range right up to date with a contemporary, sleek look and a host of reassuring features you'd expect from Mira. Made from strong acrylic capped resin stone our Flight trays are incredibly robust. They're also scratch and chip resistant and designed to keep their great colour for a lifetime.

## Exclusive leading technology

Every Flight tray includes exclusive BioCote® technology which reduces bacteria and mould growth by up to 99.9%.



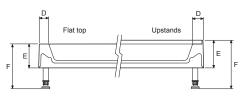


# Mira Flight trays

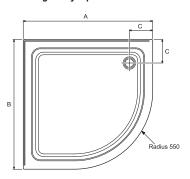
### **Product features**

- Scratch, chip and discolouration resistant
- Two optional riser kits featuring strong 'push-fit' legs for solid floor applications flexible height or flush fit options
- White walk-on waste, which adds to the slim-line, stylish finish
- Includes BioCote® to reduce bacteria and mould growth by up to 99.9%
- Variants with integral upstands for watertight performance
- 10 year guarantee for home use

### Mira Flight height flat top or upstands



### Mira Flight tray - quadrant







# Mira Flight tray - quadrant

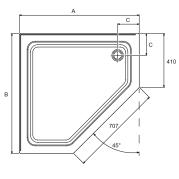
All dimensions are in mm

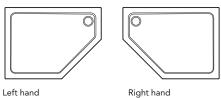
Size	Upstands	Tray product code	Price	Flexible height riser conversion kit	Price	Flush fit riser conversion kit	Price
800X800	0	1.1783.040.WH	£168.00	1.1570.753.WH	£79.20	1.1783.102.WH	£81.60
800X800	2	1.1783.041.WH	£206.40	1.1570.753.WH	£79.20	1.1783.102.WH	£81.60
900X900	0	1.1783.042.WH	£181.20	1.1570.753.WH	£79.20	1.1783.102.WH	£81.60
900X900	2	1.1783.043.WH	£234.00	1.1570.753.WH	£79.20	1.1783.102.WH	£80.40
1000X800 LH	0	1.1783.044.WH	£236.40	1.1570.750.WH	£120.00	1.1783.105.WH	£120.00
1000X800 RH	0	1.1783.045.WH	£236.40	1.1570.750.WH	£120.00	1.1783.105.WH	£120.00
1200X900 LH	0	1.1783.046.WH	£267.60	1.1570.750.WH	£120.00	1.1783.105.WH	£120.00
1200X900 RH	0	1.1783.047.WH	£267.60	1.1570.750.WH	£120.00	1.1783.105.WH	£120.00

1 )	me	nsı	Λn	ς

	Flat top						Upstands						
А	В	С	D	Е		F (Flush)		В	С	D		F (Flex)	
800	800	160	55		185-205		810		165	60	112	207-227	212
900	900	160	55	90	185-205	190	910	910	165	60	112	207-227	212
1000	800	160	55	90	185-205	190	N/A	N/A	N/A	N/A	N/A	N/A	N/A
1200	900	160	55	90	185-205	190	N/A	N/A	N/A	N/A	N/A	N/A	N/A

#### Mira Flight tray - pentagon





# Mira Flight tray - pentagon

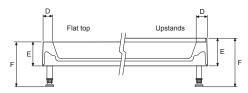
All dimensions are in mm

Size	Upstands	Tray product code	Price	Flexible height riser conversion kit	Price	Flush fit riser conversion kit	Price
900X900	0	1.1783.050.WH	£181.20	1.1570.132.WH	£68.40	1.1783.106.WH	£120.00
900X900	2	1.1783.051.WH	£273.60	1.1570.132.WH	£68.40	1.1783.106.WH	£120.00
1200X900 LH	0	1.1783.052.WH	£268.80	1.1570.751.WH	£120.00	1.1783.106.WH	£120.00
1200X900 RH	0	1.1783.053.WH	£268.80	1.1570.751.WH	£120.00	1.1783.106.WH	£120.00

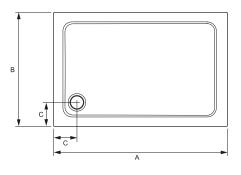
Dim	ens	ior	าร

Flat top									tands	_	_		
Α	В	С	D	Е	F (Flex)	F (Flush)	А	В	С	D	E	F (Flex)	F (Flush)
900	900	160	55	90	210-240	190	910	910	165	60	112	232-262	212
1200	900	160	55	90	210-240	190	N/A	N/A	N/A	N/A	N/A	N/A	N/A

### Mira Flight height flat top or upstands



# Mira Flight tray - rectangle



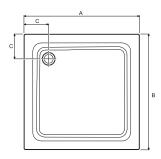
# Mira Flight tray - rectangle All dimensions are in mm

Size	Upstands	Product tray code	Price	Flexible height riser conversion kit	Price	Flush fit riser conversion kit	Price
900x760	0	1.1783.009.WH	£181.20	1.1570.130.WH	£68.40	1.1783.101.WH	£68.40
900x760	3	1.1783.010.WH	£237.60	1.1570.130.WH	£68.40	1.1783.101.WH	£68.40
900×760	4	1.1783.011.WH	£237.60	1.1570.130.WH	£68.40	1.1783.101.WH	£68.40
1000x760	0	1.1783.016.WH	£188.40	1.1570.131.WH	£72.00	1.1783.104.WH	£72.00
1000x760	3	1.1783.017.WH	£244.80	1.1570.131.WH	£72.00	1.1783.104.WH	£72.00
1000x760	4	1.1783.018.WH	£244.80	1.1570.131.WH	£72.00	1.1783.104.WH	£72.00
1000×800	0	1.1783.019.WH	£199.20	1.1570.131.WH	£72.00	1.1783.104.WH	£72.00
1000×800	3	1.1783.020.WH	£252.00	1.1570.131.WH	£72.00	1.1783.104.WH	£72.00
1000×800	4	1.1783.021.WH	£252.00	1.1570.131.WH	£72.00	1.1783.104.WH	£72.00
1200x760	0	1.1783.022.WH	£201.60	1.1570.131.WH	£72.00	1.1783.104.WH	£72.00
1200x760 LH	2	1.1783.023.WH	£255.60	1.1570.131.WH	£72.00	1.1783.104.WH	£72.00
1200x760 RH	2	1.1783.024.WH	£255.60	1.1570.131.WH	£72.00	1.1783.104.WH	£72.00
1200x760	3	1.1783.025.WH	£255.60	1.1570.131.WH	£72.00	1.1783.104.WH	£72.00
1200x760	4	1.1783.026.WH	£255.60	1.1570.131.WH	£72.00	1.1783.104.WH	£72.00
1200x800	0	1.1783.027.WH	£216.00	1.1570.131.WH	£72.00	1.1783.104.WH	£72.00
1200×800	3	1.1783.028.WH	£271.20	1.1570.131.WH	£72.00	1.1783.104.WH	£72.00
1200×800	4	1.1783.029.WH	£271.20	1.1570.131.WH	£72.00	1.1783.104.WH	£72.00
1200x900	0	1.1783.030.WH	£224.40	1.1570.131.WH	£72.00	1.1783.104.WH	£72.00
1200x900	3	1.1783.031.WH	£298.80	1.1570.131.WH	£72.00	1.1783.104.WH	£72.00
1200x900	4	1.1783.032.WH	£298.80	1.1570.131.WH	£72.00	1.1783.104.WH	£72.00
1400×800	0	1.1783.033.WH	£303.60	1.1570.642.WH	£102.00	1.1783.107.WH	£102.00
1500x760	4	1.1783.034.WH	£421.20	1.1570.642.WH	£102.00	1.1783.107.WH	£102.00

#### Dimensions

	Flat top							Upstands					
Α	В	С	D	Е	F (Flex)	F (Flush)	Α	В	С	D	Е	F (Flex)	F (Flush)
900	760	160	55	90	210-240	190	910	770	165	60	112	232-262	212
1000	760	160	55	90	210-240	190	1010	770	165	60	112	232-262	212
1000	800	160	55	90	210-240	190	1010	810	165	60	112	232-262	212
1200	760	160	55	90	210-240	190	1210	770	165	60	112	232-262	212
1200	800	160	55	90	210-240	190	1210	810	165	60	112	232-262	212
1200	900	160	55	90	210-240	190	1210	910	165	60	112	232-262	212
1400	800	160	55	90	210-240	190	N/A	N/A	N/A	N/A	N/A	N/A	N/A
N/A	N/A	N/A	N/A	N/A	N/A	N/A	1510	760	165	60	112	232-262	212

## Mira Flight tray - square



# Mira Flight tray - square

All dimensions are in mm

Size	Upstands	Tray product code	Price	Flexible height riser conversion kit	Price	Flush fit riser conversion kit	Price
760x760	0	1.1783.001.WH	£103.20	1.1570.138.WH	£63.60	1.1783.100.WH	£63.60
760x760	2	1.1783.002.WH	£135.60	1.1570.138.WH	£63.60	1.1783.100.WH	£63.60
760x760	3	1.1783.003.WH	£135.60	1.1570.138.WH	£63.60	1.1783.100.WH	£63.60
760x760	4	1.1783.004.WH	£135.60	1.1570.138.WH	£63.60	1.1783.100.WH	£63.60
800x800	0	1.1783.005.WH	£115.20	1.1570.130.WH	£68.40	1.1783.101.WH	£68.40
800x800	2	1.1783.006.WH	£151.20	1.1570.130.WH	£68.40	1.1783.101.WH	£68.40
800x800	3	1.1783.007.WH	£151.20	1.1570.130.WH	£68.40	1.1783.101.WH	£68.40
800x800	4	1.1783.008.WH	£151.20	1.1570.130.WH	£68.40	1.1783.101.WH	£68.40
900x900	0	1.1783.012.WH	£178.80	1.1570.130.WH	£68.40	1.1783.101.WH	£68.40
900x900	2	1.1783.013.WH	£234.00	1.1570.130.WH	£68.40	1.1783.101.WH	£68.40
900x900	3	1.1783.014.WH	£234.00	1.1570.130.WH	£68.40	1.1783.101.WH	£68.40
900x900	4	1.1783.015.WH	£234.00	1.1570.130.WH	£68.40	1.1783.101.WH	£68.40

Flat top								Upstands							
Α	В	С	D	Е	:		Α	В	С	D	Е	F (Flex)	F (Flush)		
760	760	160	55	. , .	210-240	.,,	. ,, ,		165	60		232-262			
800	800	160		:	210-240				165	60		232-262			
900	900	160	55	90	210-240	190	910	910	165	60	112	232-262	212		

# Mira Flight trays

#### **Product features**

- Scratch, chip and discolouration resistant
- Two, optional riser kits featuring strong 'push-fit' legs for solid floor applications - Flexible height or Flush fit options
- White walk-on waste, which adds to the slim-line, stylish finish
- Includes BioCote® to reduce bacteria and mould growth by up to 99.9%
- Variants with integral upstands for watertight performance
- 10 year guarantee for home use

#### Mira Flight tray - riser conversion kit



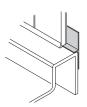
# Mira Flight tray - riser conversion kit

All dimensions are in mm

Description	Flexible height riser conversion kit	Price	Flush fit riser conversion kit	Price	No. of legs
Flight 760 square riser conversion kit	1.1570.138.WH	£63.60	1.1783.100.WH	£63.60	5
Flight 900 square riser conversion kit	1.1570.130.WH	£68.40	1.1783.101.WH	£68.40	5
Flight 1200 rectangle riser conversion kit	1.1570.131.WH	£72.00	1.1783.104.WH	£72.00	7
Flight 1700 rectangle riser conversion kit	1.1570.642.WH	£102.00	1.1783.107.WH	£102.00	7
Flight 900 pentagon riser conversion kit	1.1570.132.WH	£68.40	1.1783.106.WH	£120.00	7
Flight 1200 pentagon riser conversion kit	1.1570.751.WH	£120.00	1.1783.106.WH	£120.00	7-9
Flight 900 quadrant riser conversion kit	1.1570.753.WH	£79.20	1.1783.102.WH	£81.60	7
Flight 1200 quadrant riser conversion kit	1.1570.750.WH	£120.00	1.1783.105.WH	£120.00	7

#### Mira tile upstand kit

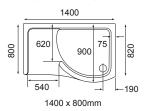
Forms a seal to the tray and provides an upstand to tile onto



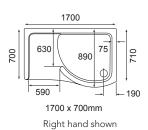
# Mira tile upstand kit

Description	Part no.	Length (m)	Price
Mira tile upstand kit	1.1697.240.WH	3.6	£28.80

### Mira Flight walk-in trays



Right hand shown



# Mira Flight walk-in trays (for Leap walk-in)

All dimensions are in mm

Description	Part no.	Length	Width	Height	Price	Riser conversion kit product code	Price					
1400×800 L/H	400825	1400	800	80	£375.60	107404	£34.80					
1400×800 R/H	400826	1400	800	80	£375.60	107404	£34.80					
1700×700 L/H	400821	1700	700	80	£472.80	107403	£34.80					
1700×700 R/H		1700	700	80	£472.80		£34.80					

#### Mira walk-in riser conversion kit

All dimensions are in mm

Description	Part no.	Price
Flight 1400x800 walk-in riser conversion kit	107404	£34.80
Flight 1700x700 walk-in riser conversion kit	107403	£34.80



# Mira Flight Low Trays

Made from durable acrylic capped, resin stone, Mira Flight Low isn't just incredibly tough and surprisingly light, it's also one of the lowest trays you can buy.

Our impressive low profile tray is a super thin 40mm, making it one of the lowest trays in production. It allows you to create that amazing 'wet-room' look in any bathroom. Mira Flight Low trays also have all the hardwearing benefits you'd expect, ensuring they're chip and scratch resistant whilst keeping their great colour for a lifetime.

# Exclusive leading technology

Each one features a Mira Flight Low waste which rapidly sucks water from the tray.

They also include exclusive BioCote® technology, proven to reduce bacteria and mould growth by up to 99.9%.

#### Other outstanding features include:

- Optional riser kit featuring strong 'push-fit' legs for solid floor applications
- A slimline waste cover
- High flow waste
- 10 year guarantee for home use

40mm

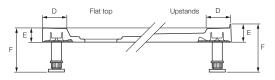


# Mira Flight Low trays

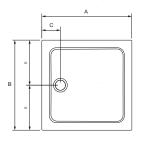
### **Product features**

- Only 40mm high
- Scratch, chip and discolouration resistant
- Optional riser kit featuring strong 'push-fit' legs for solid floor applications
- $\bullet$  Includes BioCote  $^{\! 8}$  to reduce bacteria and mould growth by up to 99.9%
- High flow waste which rapidly sucks water from the tray from up to 25 litres a minute
- Variants with integral upstands for watertight performance
- 10 year guarantee for home use

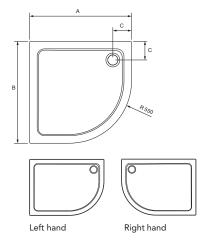
#### Mira Flight Low height flat top or upstands



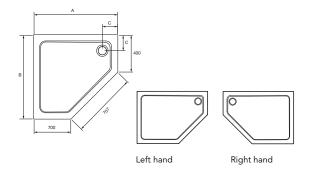
#### Mira Flight Low tray - square



#### Mira Flight Low tray - quadrant



#### Mira Flight Low tray - pentagon



# Mira Flight Low tray - square

All dimensions are in mm

Size		Upstands		Trays	code	Price		Riser	kit product code		Price		
760	X760	0		1.1697.01	14.WH	£100.	80	1.1697	030.WH	1	£67.20		
760	X760	4		1.1697.34	12.WH	£133.	20	1.1697	030.WH	1	£67.20		
800	X800	0		1.1697.01	I0.WH	£112.	£112.80 1.169			1	£67.20		
800	X800	2		1.1697.32	20.WH	£148.	£148.80 1.169			1	£67.20		
800X800 4			1.1697.32	22.WH	£148.	148.80 1.1697.03			1	£67.20			
900X900		0		1.1697.00	)9.WH	£175.	20	1.1697	030.WF	1	£67.20		
900	X900	2		1.1697.32	23.WH	£229.	20	1.1697	030.WF	ı	£67.20		
900	X900	4		1.1697.325.WH		£229.20		1.1697	030.WF	1	£67.20		
1000	X1000	0		1.1697.040.W		£244.	80	1.1697	033.WF	1	£70.80		
Dimen	sions					_							
		Fla	t top				Upstands						
Α	В	С	D	Е	F	Α	В	С	D	E	F		
760	760	165	68	40	140-160	770	770	170	72	62	162-182		
800	800	165	68	40	140-160	810	810	170	72	62	162-182		
900	900	165	68	40	140-160	910	910	170	72	62	162-182		
1000	1000	165	68	40	140-160	-	-	-	-	-	-		

# Mira Flight Low tray - quadrant

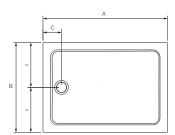
All dimension	All dimensions are in mm										
Size	Upstands		Trays	code	Price		Riser	kit product code		Price	
800X800	0	1	.1697.01	15.WH	£164.	40	1.1697.	035.WH	1	£78.00	
800X800	2	1	.1697.47	79.WH	£202.	80	1	£78.00			
900X900	0	1	.1697.01	12.WH	£177.	60	1.1697.	035.WH	1	£78.00	
1000X1000	0	1	.1697.04	11.WH	£219.	60	1.1697.267.WH			£93.60	
1000X800 LH	0	1	.1697.02	22.WH	£231.	60	1.1697.037.WH			117.60	
1000X800 RH	0	1	.1697.02	23.WH	£231.	60	1.1697.	037.WH	l £	117.60	
1200X900 LH	0	1	.1697.02	24.WH	£262.	80	1.1697.	037.WH	l £	117.60	
1200X900 RH	0	1	.1697.02	25.WH	£262.	80	1.1697.	037.WH	l f	117.60	
Dimensions	·								•	•	
Flat top						Upstands					
A B	С	D	Е	F	А	В	С	D	Е	F	

		Fla	t top			Upstands						
Α	В	С	D	Е	F	Α	В	С	D	Е	F	
800	800	165	68	40	140-160	810	810	170	72	62	162-182	
900	900	165	68	40	140-160	-	-	-	-	-	-	
1000	1000	165	68	40	140-160	-	-	-	-	-	-	
1000	800	165	68	40	140-160	-	-	-	-	-	-	
1200	900	165	68	40	140-160	-	-	-	-	-	-	

# Mira Flight Low tray - pentagon

All dim	nension	ns are	in mr	n								
i	Size	Hostands		Trays	epoo	Price		Riser	kit product code		Price	
900X900 0				1.1697.0°	£177.	60	1.1697	.036.WF	l £	£117.60		
1200X900 LH 0				1.1697.02	26.WH	£264.	£264.00 1.1697.036.			l £	117.60	
1200X	900 RH	0		1.1697.027.WH		£264.	£264.00		1.1697.036.WH		£117.60	
Dimen	sions											
		Fla	t top	_		Upstands						
Α	В	С	D	Е	F	Α	В	С	D	Е	F	
900	900	165	68	40	140-160	-	-	-	-	-	-	
1200	900	165	68	40	140-160	-	-	-	-	-	-	

#### Mira Flight Low tray - rectangle

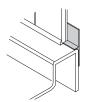


#### Dimensions (mm)

	Flat top							Upstands					
Α	В	С	D	Е	F	Α	В	С	D	Е	F		
900	760	165	68	40	140-160	910	770	170	72	62	162-182		
1000	700	165	68	40	140-160	-	-	-	-	-	-		
1000	760	165	68	40	140-160	1010	770	170	72	62	162-182		
1000	800	165	68	40	140-160	1010	810	170	72	62	162-182		
1100	800	165	68	40	140-160	-	-	-	-	-	-		
1200	700	165	68	40	140-160	-	-	-	-	-	-		
1200	760	165	68	40	140-160	1210	770	170	72	62	162-182		
1200	800	165	68	40	140-160	1210	810	170	72	62	162-182		
1200	900	165	68	40	140-160	1210	910	170	72	62	162-182		
1400	700	165	68	40	140-160	-	-	-	-	-	-		
1400	760	165	68	40	140-160	-	-	-	-	-	-		
1400	800	165	68	40	140-160	1410	810	170	72	62	162-182		
1400	900	165	68	40	140-160	1410	910	170	72	62	162-182		
1500	700	165	68	40	140-160	-	-	-	-	-	-		
1500	760	165	68	40	140-160	-	-	-	-	-	-		
1600	700	165	68	40	140-160	-	-	-	-	-	-		
1600	760	165	68	40	140-160	-	-	-	-	-	-		
1600	900	165	68	40	140-160	-	-	-	-	-	-		
1700	700	165	68	40	140-160	-	-	-	-	-	-		
1700	760	165	68	40	140-160	1710	770	170	72	62	162-182		
1700	900	165	68	40	140-160	1710	910	170	72	62	162-182		

#### Mira tile upstand kit

Forms a seal to the tray and provides an upstand to tile onto



#### Mira Flight Low tray - riser conversion kit



## Mira Flight Low tray - rectangle All dimensions are in mm

All dillielision	is ale	, ,	,	,	,
Size	Upstands	Trays product code	Price	Riser conversion kit product code	Price
900X760	0	1.1697.017.WH	£177.60	1.1697.030.WH	£67.20
900X760	4	1.1697.351.WH	£232.80	1.1697.030.WH	£67.20
1000X700	0	1.1697.045.WH	£188.40	1.1697.033.WH	£70.80
1000X760	0	1.1697.008.WH	£184.80	1.1697.033.WH	£70.80
1000X760	4	1.1697.500.WH	£240.00	1.1697.033.WH	£70.80
1000X800	0	1.1697.007.WH	£195.60	1.1697.033.WH	£70.80
1000X800	4	1.1697.456.WH	£247.20	1.1697.033.WH	£70.80
1100X800	0	1.1697.013.WH	£217.20	1.1697.033.WH	£70.80
1200X700	0	1.1697.046.WH	£235.20	1.1697.033.WH	£70.80
1200X760	0	1.1697.006.WH	£198.00	1.1697.033.WH	£70.80
1200X760	4	1.1697.345.WH	£250.80	1.1697.033.WH	£70.80
1200X800	0	1.1697.005.WH	£211.20	1.1697.033.WH	£70.80
1200X800	4	1.1697.348.WH	£266.40	1.1697.033.WH	£70.80
1200X900	0	1.1697.018.WH	£219.60	1.1697.033.WH	£70.80
1200X900	4	1.1697.490.WH	£292.80	1.1697.033.WH	£70.80
1400X700	0	1.1697.047.WH	£276.00	1.1697.034.WH	£99.60
1400X760	0	1.1697.004.WH	£247.20	1.1697.034.WH	£99.60
1400X800	0	1.1697.019.WH	£297.60	1.1697.034.WH	£99.60
1400X800	4	1.1697.495.WH	£387.60	1.1697.034.WH	£99.60
1400X900	0	1.1697.042.WH	£310.80	1.1697.034.WH	£99.60
1400X900	4	1.1697.485.WH	£404.40	1.1697.034.WH	£99.60
1500X700	0	1.1697.048.WH	£315.60	1.1697.034.WH	£99.60
1500X760	0	1.1697.003.WH	£318.00	1.1697.034.WH	£99.60
1600X700	0	1.1697.020.WH	£367.20	1.1697.034.WH	£99.60
1600X760	0	1.1697.002.WH	£378.00	1.1697.034.WH	£99.60
1600X900	0	1.1697.043.WH	£409.20	1.1697.034.WH	£99.60
1700X700	0	1.1697.021.WH	£384.00	1.1697.034.WH	£99.60
1700X760	0	1.1697.001.WH	£399.60	1.1697.034.WH	£99.60
1700X760	4	1.1697.510.WH	£519.60	1.1697.034.WH	£99.60
1700X900	0	1.1697.044.WH	£430.80	1.1697.034.WH	£99.60
1700X900	4	1.1697.578.WH	£560.40	1.1697.034.WH	£99.60

#### Mira tile upstand kit

Description	Part no.	Length (m)	Price
Me eller aller	4 4 4 0 7 0 4 0 1 4 1 1		600.00
Mira tile upstand kit	1.1697.240.WH	3.6	£28.80

## $\label{eq:mirace} \begin{tabular}{ll} \textbf{Mira Flight Low tray - riser conversion kit} \\ \textbf{All dimensions are in mm} \end{tabular}$

7 117 41171011010110 4170 117111111		
Description	Part no.	Price
Flight Low 900 square riser conversion kit	1.1697.030.WH	£67.20
Flight Low 1200 rectangle riser conversion kit	1.1697.033.WH	£70.80
Flight Low 1700 rectangle riser conversion kit	1.1697.034.WH	£99.60
Flight Low 900 quadrant riser conversion kit	1.1697.035.WH	£78.00
Flight Low 1000 quadrant riser conversion kit	1.1697.267.WH	£93.60
Flight Low pentagon riser conversion kit	1.1697.036.WH	£117.60
Flight Low 1200 quadrant riser conversion kit	1.1697.037.WH	£117.60



# Mira Flight Safe Trays

Developed with our exclusive Mira Safe surface, Mira Flight Safe trays exceed the most stringent independent anti-slip tests in the UK.

Designed to the same high standards as all Mira Flight trays, complete with durable acrylic and resin stone, this Flight tray features our own market leading anti-slip technology, Flight Safe. The unique surface is integral to the tray for a smooth, long lasting finish. Its surface won't peel or rub off and is also incredibly easy to clean.



#### Exclusive leading technology

It boasts the same low profile as the Mira Flight Low tray, of just 40mm depth and features our BioCote® technology, which is proven to reduce bacteria and mould growth by up to 99.9%. This super sleek Mira Flight tray also has a waste as standard that rapidly drains water away from the tray.

#### Other outstanding features include:

- Tray has Mira Flight Safe anti-slip surface
- Easy to clean anti-slip surface tested extensively
- The same white colour (matt finish) as other Mira Flight trays
- Optional riser kit featuring strong 'push-fit' legs for solid floor applications

- Optional integral upstand for water tight performance
- A slimline waste cover
- 10 year guarantee for home use

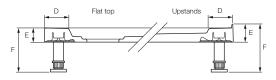


## Mira Flight Safe trays

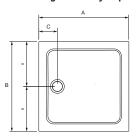
#### **Product features**

- Tray has Mira Flight Safe anti-slip surface
- Easy to clean anti-slip surface tested extensively
- Only 40mm high
- Scratch, chip and discolouration resistant
- Optional riser kit featuring strong 'push-fit' legs for solid floor applications
- Waste which rapidly sucks water from the tray from up to 25 litres a minute
- $\bullet$  Includes BioCote® to reduce bacteria and mould growth by up to 99.9%
- Variants with integral upstands for watertight performance
- 10 year guarantee for home use

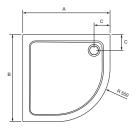
#### Mira Flight Safe height flat top or upstands

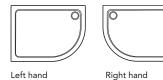


#### Mira Flight Safe tray - square

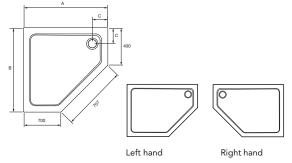


#### Mira Flight Safe tray - quadrant





#### Mira Flight Safe tray - pentagon



#### Mira Flight Safe tray - square

All dimensions are in mm

Size	Upstands	Trays product code	Price	Riser conversion kit product code	Price
760X760	0	1.1697.014.AS	£141.60	1.1697.030.WH	£67.20
760X760	4	1.1697.342.AS	£186.00	1.1697.030.WH	£67.20
800X800	0	1.1697.010.AS	£158.40	1.1697.030.WH	£67.20
800X800	2	1.1697.320.AS	£208.80	1.1697.030.WH	£67.20
800X800	4	1.1697.322.AS	£208.80	1.1697.030.WH	£67.20
900X900	0	1.1697.009.AS	£244.80	1.1697.030.WH	£67.20
900X900	2	1.1697.323.AS	£320.40	1.1697.030.WH	£67.20
900X900	4	1.1697.325.AS	£320.40	1.1697.030.WH	£67.20
1000X1000	0	1.1697.040.AS	£343.20	1.1697.033.WH	£70.80
Dimensions					

Dilliell	1510115											
		Fla	t top			l	Jpstand	s				
Α	В	С	D	Е	F	Α	В	С	D	Е	F	
760	760	165	68	40	140-160	770	770	170	72	62	162-182	
800	800	165	68	40	140-160	810	810	170	72	62	162-182	
900	900	165	68	40	140-160	910	910	170	72	62	162-182	
1000	1000	165	68	40	140-160	-	-	-	-	-	-	
	A 760 800 900	800 800 900 900	Fla           A         B         C           760         760         165           800         800         165           900         900         165	Flat top           A         B         C         D           760         760         165         68           800         800         165         68           900         900         165         68	Flat top           A         B         C         D         E           760         760         165         68         40           800         800         165         68         40           900         900         165         68         40	Flat top           A         B         C         D         E         F           760         760         165         68         40         140-160           800         800         165         68         40         140-160           900         900         165         68         40         140-160	Flat top           A         B         C         D         E         F         A           760         760         165         68         40         140-160         770           800         800         165         68         40         140-160         810           900         900         165         68         40         140-160         910	Flat top         U <th c<="" td=""><td>Flat top         Upstand           A         B         C         D         E         F         A         B         C           760         760         165         68         40         140-160         770         770         170           800         800         165         68         40         140-160         810         810         170           900         900         165         68         40         140-160         910         910         170</td><td>Flat top         Upstands           A         B         C         D         E         F         A         B         C         D           760         760         165         68         40         140-160         770         770         170         72           800         800         165         68         40         140-160         810         810         170         72           900         900         165         68         40         140-160         910         910         170         72</td><td>Flat top         Earth top         Upstands           A         B         C         D         E         F         A         B         C         D         E           760         760         165         68         40         140-160         770         770         170         72         62           800         800         165         68         40         140-160         810         810         170         72         62           900         900         165         68         40         140-160         910         910         170         72         62</td></th>	<td>Flat top         Upstand           A         B         C         D         E         F         A         B         C           760         760         165         68         40         140-160         770         770         170           800         800         165         68         40         140-160         810         810         170           900         900         165         68         40         140-160         910         910         170</td> <td>Flat top         Upstands           A         B         C         D         E         F         A         B         C         D           760         760         165         68         40         140-160         770         770         170         72           800         800         165         68         40         140-160         810         810         170         72           900         900         165         68         40         140-160         910         910         170         72</td> <td>Flat top         Earth top         Upstands           A         B         C         D         E         F         A         B         C         D         E           760         760         165         68         40         140-160         770         770         170         72         62           800         800         165         68         40         140-160         810         810         170         72         62           900         900         165         68         40         140-160         910         910         170         72         62</td>	Flat top         Upstand           A         B         C         D         E         F         A         B         C           760         760         165         68         40         140-160         770         770         170           800         800         165         68         40         140-160         810         810         170           900         900         165         68         40         140-160         910         910         170	Flat top         Upstands           A         B         C         D         E         F         A         B         C         D           760         760         165         68         40         140-160         770         770         170         72           800         800         165         68         40         140-160         810         810         170         72           900         900         165         68         40         140-160         910         910         170         72	Flat top         Earth top         Upstands           A         B         C         D         E         F         A         B         C         D         E           760         760         165         68         40         140-160         770         770         170         72         62           800         800         165         68         40         140-160         810         810         170         72         62           900         900         165         68         40         140-160         910         910         170         72         62

#### Mira Flight Safe tray - quadrant

All dimensions are in mm

Size	Upstands	Trays product code	Price	Riser conversion kit product code	Price
800X800	0	1.1697.015.AS	£230.40	1.1697.035.WH	£78.00
800X800	2	1.1697.479.AS	£284.40	1.1697.035.WH	£78.00
900X900	0	1.1697.012.AS	£248.40	1.1697.035.WH	£78.00
1000X1000	0	1.1697.041.AS	£307.20	1.1697.267.WH	£93.60
1000X800 LH	0	1.1697.022.AS	£324.00	1.1697.037.WH	£117.60
1000X800 RH	0	1.1697.023.AS	£324.00	1.1697.037.WH	£117.60
1200X900 LH	0	1.1697.024.AS	£368.40	1.1697.037.WH	£117.60
1200X900 RH	0	1.1697.025.AS	£368.40	1.1697.037.WH	£117.60
Dimensions		-			-

Flat top								Upstands					
-	Α	В	С	D	Е	F	Α	В	С	D	Е	F	
	800	800	165	68	40	140-160	810	810	170	72	62	162-182	
	900	900	165	68	40	140-160	-	-	-	-	-	-	
	1000	1000	165	68	40	140-160	-	-	-	-	-	-	
	1000	800	165	68	40	140-160	-	-	-	-	-	-	
	1200	900	165	68	40	140-160	-	-	-	-	-	-	

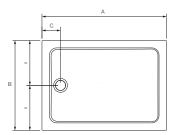
#### Mira Flight Safe tray - pentagon

All dimensions are in mm

Size	Upstands	Trays product code	Price	Riser conversion kit product code	Price
900X900	0	1.1697.016.AS	£248.40	1.1697.036.WH	£117.60
1200X900 LH	0	1.1697.026.AS	£369.60	1.1697.036.WH	£117.60
1200X900 RH	0	1.1697.027.AS	£369.60	1.1697.036.WH	£117.60

Dilliel												
Flat top								Jpstand				
Α	В	С	D	Е	F	Α	В	С	D	Е	F	
900	900	165	68	40	140-160	-	-	-	-	-	-	
1200	900	165	68	40	140-160	-	-	-	-	-	-	

#### Mira Flight Safe tray - rectangle




#### Dimensions (mm)

	Flat top							Upstands					
Α	В	С	D	Е	F	Α	В	С	D	Е	F		
900	760	165	68	40	140-160	910	770	170	72	62	162-182		
1000	700	165	68	40	140-160	-	-	-	-	-	-		
1000	760	165	68	40	140-160	1010	770	170	72	62	162-182		
1000	800	165	68	40	140-160	1010	810	170	72	62	162-182		
1100	800	165	68	40	140-160	-	-	-	-	-	-		
1200	700	165	68	40	140-160	-	-	-	-	-	-		
1200	760	165	68	40	140-160	1210	770	170	72	62	162-182		
1200	800	165	68	40	140-160	1210	810	170	72	62	162-182		
1200	900	165	68	40	140-160	1210	910	170	72	62	162-182		
1400	700	165	68	40	140-160	-	-	-	-	-	-		
1400	760	165	68	40	140-160	-	-	-	-	-	-		
1400	800	165	68	40	140-160	1410	810	170	72	62	162-182		
1400	900	165	68	40	140-160	1410	910	170	72	62	162-182		
1500	700	165	68	40	140-160	-	-	-	-	-	-		
1500	760	165	68	40	140-160	-	-	-	-	-	-		
1600	700	165	68	40	140-160	-	-	-	-	-	-		
1600	760	165	68	40	140-160	-	-	-	-	-	-		
1600	900	165	68	40	140-160	-	-	-	-	-	-		
1700	700	165	68	40	140-160	-	-	-	-	-	-		
1700	760	165	68	40	140-160	1710	770	170	72	62	162-182		
1700	900	165	68	40	140-160	1710	910	170	72	62	162-182		

#### Mira tile upstand kit

Forms a seal to the tray and provides an upstand to tile onto



#### Mira Flight Safe tray - riser conversion kit



## Mira Flight Safe tray - rectangle All dimensions are in mm

Size	Upstands	Trays product code	Price	Riser conversion kit product code	Price
900X760	0	1.1697.017.AS	£248.40	1.1697.030.WH	£67.20
900X760	4	1.1697.351.AS	£326.40	1.1697.030.WH	£67.20
1000X700	0	1.1697.045.AS	£264.00	1.1697.033.WH	£70.80
1000X760	0	1.1697.008.AS	£259.20	1.1697.033.WH	£70.80
1000X760	4	1.1697.500.AS	£336.00	1.1697.033.WH	£70.80
1000X800	0	1.1697.007.AS	£273.60	1.1697.033.WH	£70.80
1000X800	4	1.1697.456.AS	£345.60	1.1697.033.WH	£70.80
1100X800	0	1.1697.013.AS	£303.60	1.1697.033.WH	£70.80
1200X700	0	1.1697.046.AS	£328.80	1.1697.033.WH	£70.80
1200X760	0	1.1697.006.AS	£277.20	1.1697.033.WH	£70.80
1200X760	4	1.1697.345.AS	£351.60	1.1697.033.WH	£70.80
1200X800	0	1.1697.005.AS	£295.20	1.1697.033.WH	£70.80
1200X800	4	1.1697.348.AS	£373.20	1.1697.033.WH	£70.80
1200X900	0	1.1697.018.AS	£307.20	1.1697.033.WH	£70.80
1200X900	4	1.1697.490.AS	£410.40	1.1697.033.WH	£70.80
1400X700	0	1.1697.047.AS	£386.40	1.1697.034.WH	£99.60
1400X760	0	1.1697.004.AS	£345.60	1.1697.034.WH	£99.60
1400X800	0	1.1697.019.AS	£416.40	1.1697.034.WH	£99.60
1400X800	4	1.1697.495.AS	£543.60	1.1697.034.WH	£99.60
1400X900	0	1.1697.042.AS	£435.60	1.1697.034.WH	£99.60
1400X900	4	1.1697.485.AS	£566.40	1.1697.034.WH	£99.60
1500X700	0	1.1697.048.AS	£441.60	1.1697.034.WH	£99.60
1500X760	0	1.1697.003.AS	£445.20	1.1697.034.WH	£99.60
1600X700	0	1.1697.020.AS	£513.60	1.1697.034.WH	£99.60
1600X760	0	1.1697.002.AS	£529.20	1.1697.034.WH	£99.60
1600X900	0	1.1697.043.AS	£572.40	1.1697.034.WH	£99.60
1700X700	0	1.1697.021.AS	£537.60	1.1697.034.WH	£99.60
1700X760	0	1.1697.001.AS	£559.20	1.1697.034.WH	£99.60
1700X760	4	1.1697.510.AS	£728.40	1.1697.034.WH	£99.60
1700X900	0	1.1697.044.AS	£603.60	1.1697.034.WH	£99.60
1700X900	4	1.1697.578.AS	£784.80	1.1697.034.WH	£99.60

#### Mira tile upstand kit

Description	Part no.	Length (m)	Price
Mira tile upstand kit	1.1697.240.WH	3.6	£28.80

## $\label{eq:mirace} \begin{picture}(2000) \put(0,0){\line(0,0){100}} \put(0$

7 th difficultions are in film				
Description	Part no.	Price		
Flight Low 900 square riser conversion kit	1.1697.030.WH	£67.20		
Flight Low 1200 rectangle riser conversion kit	1.1697.033.WH	£70.80		
Flight Low 1700 rectangle riser conversion kit	1.1697.034.WH	£99.60		
Flight Low 900 quadrant riser conversion kit	1.1697.035.WH	£78.00		
Flight Low 1000 quadrant riser conversion kit	1.1697.267.WH	£93.60		
Flight Low pentagon riser conversion kit	1.1697.036.WH	£117.60		
Flight Low 1200 quadrant riser conversion kit	1.1697.037.WH	£117.60		


## Mira Flight wall panels


Flight walls are designed to complement the Mira Flight shower trays and are available in gloss white to offer a stylish contemporary finish to your bathroom. The walls are strong, durable and leak proof using patented Mira Flight technology so you can enjoy for years.

#### **Product features**

- $\bullet$  BioCote® reduces bacteria and mould by up to 99.9%
- $\bullet$  Unlike other protection, BioCote® will never wear off or wash away

• Corner joint provided with every panel





# Suitable for 900 enclosure Suitable for 1200 enclosure 875 2010 x 875mm 900 Full Height Wall 1200 Full Height Wall







### Bath splashback

2000									
500									
500 x 2000mm Bath Splash back									

#### Basin splashback



#### Mira Flight wall panels

All dimensions are in mm

Description	Nominal enclosure size	Width	Height	Product code	Price
760 full height wall*	760	735	2010	1.1669.100.WH	£182.40
800 full height wall*	800	775	2010	1.1669.101.WH	£204.00
900 full height wall*	900	875	2010	1.1669.122.WH	£234.00
1200 full height wall*	1200	1175	2010	1.1669.102.WH	£276.00
Basin spashback	N/A	600	250	1.1669.071.WH	£48.00
Bath splashback	N/A	2000	500	1.1669.072.WH	£160.80
Straight connector	N/A	N/A	N/A	1.1669.097.WH	£19.20
Corner connector	N/A	N/A	N/A	1.1669.085.WH	£26.40

\*includes a corner joint





# Taps

As with our showers, everything about our taps has been meticulously designed and crafted. Each one is strikingly elegant and created using only the best materials, so take a closer look.

The exciting Aspects Collection will complement any bathroom perfectly.

We've got a wide range of styles to choose from, from contemporary shapes to more elegantly curved, or traditional designs. Yet where they all differ in form, they are identical in quality.









## Mira Comfort

The Mira Comfort range takes an already renowned design and brings it right up to date with its sleek looks, robust construction and ease of use. The fluid chrome styling, meticulous attention to detail and exceptional quality all make this familiar design a real favourite for many who're looking for an eye-catching tap that fits with any style of bathroom.





#### **Product features**

- Soft, fluid contemporary design
- Integrated flow straightener for ease of cleaning
- Genuine performance even at low pressure
- Comfort complements the Mira Coda mixer shower range (See page 20)



#### Mira Comfort Single lever monobloc

- Flexible installation hoses
- Pop up waste included
- Quick-fix installation

2.1818.001

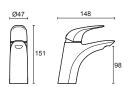
£125.00

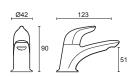


Mira Comfort 2-hole basin pillars

2.1818.002

£120.00







Mira Comfort 2-hole bath pillars 2.1818.003

£140.00



#### Mira Comfort Single lever 2-hole bath mixer

 Perfectly fits onto standard 180mm centre bath

2.1818.004

£189.00

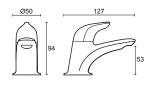


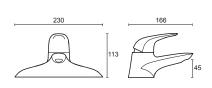
#### Mira Comfort 2-hole bath shower mixer

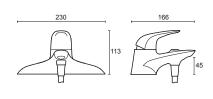
- Perfectly fits onto standard 180mm centre bath
- Push button diverter
- Bath shower mixer includes a 1.75m hose and features a two mode handshower with a handset holder

2.1815.005

£239.00







## Mira Evolve

With the Mira Evolve range, pure geometric style takes on an exciting contemporary twist. Simple to use, the body and spout have a subtle organic and sophisticated fluidity that brings a visually stunning, yet neat and simple look to any bathroom. And with its seamless construction the Mira Evolve truly is revolutionary amongst taps.





#### **Product features**

- Minimalist design with fluid geometric styling
- Integrated flow straightener for ease of cleaning
- Genuine performance even at low pressure
- Evolve complements the Mira Agile and Mira Adept mixer shower ranges (see page 10-19)



#### Mira Evolve Single lever monobloc

- Flexible installation hoses
- Pop up waste included
- Quick-fix installation

2.1816.001

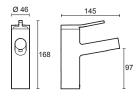
£140.00

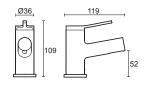


#### Mira Evolve 2-hole basin pillars

2.1816.002

£125.00







Mira Evolve 2-hole bath pillars 2.1816.003

£145.00



#### Mira Evolve 2-handle 2-hole bath mixer

- Perfectly fits onto standard 180mm centre bath
- 2.1816.004

£199.00

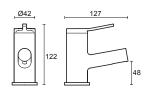


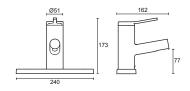
#### Mira Evolve 2-handle 2-hole bath shower mixer

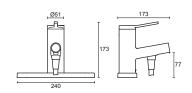
- Perfectly fits onto standard 180mm centre bath
- Unique push button diverter at the end of the bath/shower mixer spout for a clean look
- Bath shower mixer includes a 1.75m hose and features a two mode handshower with a handset holder

2.1816.005

£230.00









A truly unique concept, the Mira Fluency combines fluid beauty with geometric precision and ergonomic ease of use to deliver an iconic contemporary look. The sleek oval lever has been designed to complement the body and moves with a light and smooth action, making it effortless to use with just a single finger.

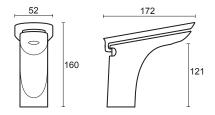
#### SUITABLE FOR ALL SYSTEMS



#### **Product features**

- Creates an iconic contemporary look for any bathroom
- Integrated flow straightener for ease of cleaning
- Genuine performance even at low pressure
- Flexible installation hoses
- Quick-fix installation
- Precise ease of control







## Mira Honesty

With pure cubist design at its heart, the Mira Honesty range combines hard angles with softened corners to create a 'family-friendly' tap with a seamless contemporary finish. However, it's not just strong lines that make Honesty stand out – the spout gradually narrows towards the body to add a touch of refinement to its distinctive look.





#### **Product features**

- Seamless contemporary finish
- Integrated flow straightener for ease of cleaning
- Genuine performance even at low pressure



#### Mira Honesty Single lever monobloc

- Flexible installation hoses
- Pop up waste included
- Quick-fix installation

2.1815.001

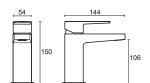
£160.00

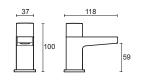


Mira Honesty 2-hole basin pillars

2.1815.002

£135.00







Mira Honesty 2-hole bath pillars

2.1815.003

£165.00



#### Mira Honesty 2-handle 2-hole bath mixer

 Perfectly fits onto standard 180mm centre bath

2.1815.004

£230.00



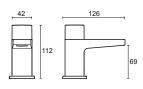
#### Mira Honesty 2-handle

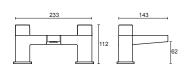
#### 2-hole bath shower mixer

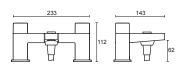
- Perfectly fits onto standard 180mm centre bath
- Push button diverter at the top of spout
- Bath shower mixer includes a 1.75m hose and features a two mode handshower with a handset holder

2.1815.005

£270.00

















## Mira Precision

Introducing the Mira Precision range. With its tall body and elegant form, it brings a distinctive new dimension to the realm of bathroom taps. Precision alignment of the body and lever and the combination of the ultra-smooth surface, crisp edges, curved sides and compact shape make this head-turning design beautiful from any angle – the perfect fit in any contemporary bathroom.

#### SUITABLE FOR ALL SYSTEMS



#### Product features

- Integrated flow straightener for ease of cleaning
- Genuine performance even at low pressure



#### Mira Precision Single lever monobloc

- Single lever design gives precise alignment of the tap lever and spout
- Flexible installation hoses
- Pop up waste included
- Quick-fix installation

2.1817.001

£155.00

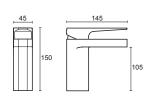


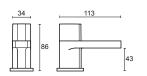
#### Mira Precision 2-hole basin pillars

• Ultra-smooth surface, crisp edges and curved sides

2 1817 002

£119.00







#### Mira Precision 2-hole bath pillars

Ultra-smooth surface, crisp edges and curved sides

2.1817.003

£158.00



#### Mira Precision 2-handle 2-hole bath mixer

- Single lever design gives precise alignment of the tap lever and spout
- Perfectly fits onto standard 180mm centre bath

2.1817.004

£219.00

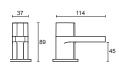


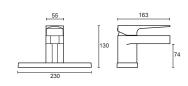
#### Mira Precision 2-handle 2-hole bath shower mixer

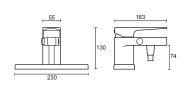
- Single lever design gives precise alignment of the tap lever and spout
- Perfectly fits onto standard 180mm centre bath
- Push in diverter button on the side of spout
- Bath shower mixer includes a 1.75m hose and features a two mode handshower with a handset holder

2.1817.005

£269.00













## Mira Revive

If you're looking for timeless sophistication with cutting edge design the Mira Revive has it all. Featuring striking curves and a unique handle design – that has been engineered to feel great in the hand – it's as at home in a period style property as it is in a modern contemporary home. Overall, the chic form and tactile aesthetic of this beautiful range is certain to add a touch of class to your bathroom, no matter the style.





#### **Product features**

- Cross handle ergonomically designed to feel generous between fingers
- Integrated flow straightener for ease of cleaning
- Genuine performance even at low pressure



#### Mira Revive Single lever monobloc

- Flexible installation hoses
- Pop up waste included
- Quick-fix installation

2.1819.001

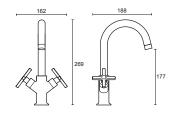
£140.00

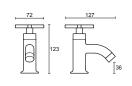


Mira Revive 2-hole basin pillars

2.1819.002

£120.00







Mira Revive 2-hole bath pillars 2.1819.003 £ 140.00



#### Mira Revive Single lever 2-hole bath mixer

- Perfectly fits onto standard 180mm centre bath
- 2.1819.004

£209.00

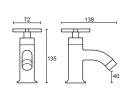


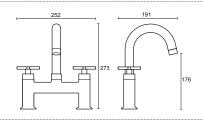
#### Mira Revive 2-hole bath shower mixer

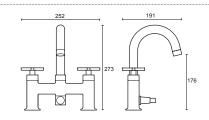
- Perfectly fits onto standard 180mm centre bath
- Unique spout operated diverter
- Bath shower mixer includes a 1.75m hose and features a two mode handshower with a handset holder

2.1819.005

£249.00







## Mira Virtue

The Mira Virtue range boasts refined features that are perfect for bathrooms with a more traditional look. And, with authentic Victorian features such as crosshead blade handles and ceramic glazed markers for both hot and cold sides, Mira Virtue not only looks good and feels great but also brings a genuine sense of time-honoured style to the 21st century.





#### **Product features**

- Heritage style cross blade handles ergonomically designed to feel great in use
- Integrated flow straightener for ease of cleaning
- Genuine performance even at low pressure
- Virtue complements the Mira Realm mixer showers range (page 42)



#### Mira Virtue 2-handle 1-hole monobloc

- Flexible installation hoses
- Pop up waste included
- Quick-fix installation

2.1820.001

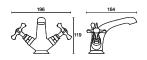
£140.00

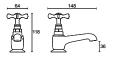


Mira Virtue 2-hole basin pillars

2.1820.002

£95.00







Mira Virtue 2-hole bath pillars

2.1820.003

£120.00



#### Mira Virtue 2-handle 2-hole bath mixer

- Perfectly fits onto standard 180mm centre bath
- 2.1820.004

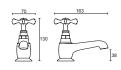
£209.00



#### Mira Virtue 2-handle 2-hole bath shower mixer

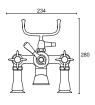
- Perfectly fits onto standard 180mm centre bath
- Lever operated bath/shower diverter
- Bath shower mixer includes a 1.75m hose and features a single mode handshower with a handset holder
- 2.1820.005

£269.00



















## Mira recommends...

#### refined and traditional.

For complete sophistication with a sense of time-honoured style, try combining the Mira Virtue tap with the stunning, handpicked selection below. Each piece is refined and beautifully classic to complete your traditional bathroom.

The Mira Realm shower has a beautiful classic design and a polished chrome finish.

screwless installation to its toughened safety glass.

The Mira Flight Safe Trays range is non-slip, non-chip and uses revolutionary BioCote® technology to reduce bacteria.

The Mira Leap enclosure range is high quality in every way, from its The Mira Virtue Monobloc basin mixer has authentic Victorian features for a genuine traditional look.



108

The Mira Flight Safe Trays range is non-slip, non-chip and uses revolutionary BioCote® technology to reduce bacteria.

The Mira Leap enclosure range is high quality in every way, from its screwless installation to its toughened safety glass.





The Mira Realm shower has a beautiful classic design and a polished chrome finish.





# Accessories

Mira accessories are carefully designed with great attention to detail and innovative thinking.

#### Experience the very latest in showering technology

Our design teams are constantly developing new and exciting designs to bring you an even better showering experience. We've got everything, from our innovate showerheads, to our elegantly curved soap dishes and slim-line foldaway shower seats. The Mira range includes:

- Mira Eco is a water-saving showerhead that can save up to 75%\* of the water your shower uses and you won't notice any difference to the flow.
- Mira Everclear is specially designed to stop limescale building up, so your showerhead gives a consistent flow, offers great performance and a longer life.
- Mira 360 is a showerhead that literally turns showering on its head. Its simple flip action rotates the head to create four unique and invigorating sprays.

<sup>\*</sup>When compared to a Mira Logic showerhead at 0.5 bar pressure. Mira Eco is not suitable for electric showers or gravity fed systems under 0.5 bar pressure.

## The Mira showerhead range

Whether you're looking for a fixed, adjustable or power showerhead, we have the model to match. All of our showerheads are universal fit, so will fit with any standard shower hose. A simple screw thread connection makes installation quick and easy.

#### Single spray showerheads



#### Mira Beat 9cm

- Works with any shower on any system
- Single spray mode
- Rub-clean nozzles for easy limescale removal
- Easy to fit no tools required
- Fits all hoses

White	Chrome
2.1703.009	2.1703.011
£22.92	£31.20



#### Mira Nectar 9cm

- Works with any shower on any system
- Single spray mode
- Rub-clean nozzles for easy limescale removal
- Easy to fit no tools required
- Fits all hoses

White	Chrome
2.1703.001	2.1703.003
£22.92	£31.20



#### Mira Everclear 9cm

- Automatic self-drain and self-cleaning
- Suitable for mixer showers +0.2 bar (not suitable for electric showers)
- Prevents limescale build up
- 1 simple refreshing spray pattern
- Easy to fit
- Fits all hoses

#### Chrome

2.1605.111 £52.80

#### Adjustable spray showerheads



#### Mira Beat 9cm

- Works with any shower on any system
- 4 different spray patterns
- Rub-clean nozzles for easy limescale removal
- Easy to fit no tools required
- Fits all hoses

White	Chrome
2.1703.010	2.1703.012
f32 40	f38 40



#### Mira Beat 11cm

- Works with any shower on any system
- Rub-clean nozzles for easy limescale removal
- 4 innovative spray patterns Rain, Rain<sup>+</sup>, Burst and Storm modes provide unique sprays which work on all showers
- Easy to fit no tools required
- Fits all hoses

White	Chrome
1.1605.238	1.1605.237
£44.40	£49.20



#### Mira Nectar 9cm

- Works with any shower on any system
- 4 different spray patterns
- Rub-clean nozzles for easy limescale removal
- Easy to fit no tools required
- Fits all hoses

White	Chrome
2.1703.002	2.1703.004
£32.40	£38.40

#### Adjustable spray showerheads



#### Mira Response 9cm

- $\bullet$  Works with any shower on any system
- 4 different spray patterns
- Rub-clean nozzles for easy cleaning
- Easy to fit
- Fits all hoses

**White/grey** 2.1605.103 £32.40

Chrome/dark grey

2.1605.106

£38.40



#### Mira Logic 9cm

- Works with any shower on any system
- 4 different spray patterns
- Easily adjustable sprays
- Eco setting option
- $\bullet \ \mathsf{Easy} \ \mathsf{to} \ \mathsf{fit}$
- Rub-clean nozzles for easy cleaning
- Fits all hoses

White Chrome 2.1605.177 2.1605.176 £38.40 £40.80



#### Mira Eco 9cm

- Reducing the amount of water means less energy is used
- Suitable for mixer showers +0.5 bar
- 3 different aerating full coverage spray patterns
- Rub-clean nozzles for easy cleaning
- Fits all hoses

White	Chrome
2.1605.110	2.1605.112
£45.60	£52.80



#### Mira 360m 10cm

- Works with any shower on any system
- 4 different spray patterns: Rain, Burst, Storm & Cloud
- Easily adjustable sprays with unique flip action
- Easy to fit
- Fits all hoses

#### White/chrome

2.1688.001

£64.80

## The Mira showerhead range

Whether you're looking for a fixed, adjustable or power showerhead, we have the model to match. All of our showerheads are universal fit, so will fit with any standard shower hose. A simple screw thread connection makes installation quick and easy.

#### Fixed spray showerheads

Suitable for mixer showers with built-in pipework.



#### Mira Logic 9cm

- Suitable for all mixer showers with built-in pipework
- 4 different spray patterns
- Easily adjustable sprays
- Easy to fit
- Rub-clean nozzles for easy cleaning

#### Chrome

2.1605.184

£86.40



#### Mira Discovery 11cm

• Suitable for mixer showers +0.2 bar with built-in pipework

#### Chrome

1.1595.244

£88.80



#### Mira Beat 20cm Deluge Fixed Showerhead

- The ultimate spa-style showering experience gives you a wide, even water coverage
- Works with any shower on any system
- Single spray deluge showerhead with rub-clean nozzles for easy limescale removal
- Swivel ball joint for flexible, precise adjustment of spray angle
- Easy-fit simply screw on to any standard arm with half inch connection\*

Chrome	White/Chrom	
1.1799.001	1.1799.002	
f97 20	£97.20	





#### Mira Beat 25cm Deluge Fixed Showerhead

- The ultimate spa-style showering experience gives you a wide, even water coverage
- Works with any shower on any system
- Single spray deluge showerhead with rub-clean nozzles for easy limescale removal
- Swivel ball joint for flexible, precise adjustment of spray angle
- Easy-fit simply screw on to any standard arm with half inch connection\*

**Chrome** White/Chrome 1.1799.003 1.1799.004 £110.40 £110.40

\*Recommend use with Mira Ceiling or Wall-fed Fixed Showerhead Arm (not included)



#### Mira Ceiling-fed Fixed Showerhead Arm

- The Mira Ceiling-fed Fixed Showerhead Arm is designed to be used in conjunction with the Mira Beat Deluge Fixed Showerhead
- Works with any built in mixer or digital mixer
- Chrome plated brass construction for strength, durability and a high quality finish
- Arm can be cut to length for added flexibility
- $\bullet$  Concealed fixings for an elegant finish
- Fixings included

#### Chrome

1.1799.006

£81.60

Suitable for mixer showers with built-in pipework.



#### Mira Wall-fed Fixed Showerhead Arm

- The Mira Wall-fed Fixed Showerhead Arm is designed to be used in conjunction with the Mira Beat Deluge Fixed Showerhead.
- Works with any built in mixer or digital mixer
- Chrome plated brass construction for strength, durability and a high quality finish
- Push-fit front-of-tile installation
- Concealed fixings for an elegant finish
- Fixings included

#### Chrome

1.1799.005

£68.40

#### Power showerheads

Suitable for power showers and high pressure systems.



#### Mira Response 9cm

- Suitable for power showers and high pressure mixers
- 4 different spray patterns
- Rub-clean nozzles for easy cleaning
- ullet Easy to fit
- Fits all hoses

White/grey Chrome/dark grey 1.0.411.82.2 2.1605.181 £37.20 £40.80



#### Mira Logic 9cm

- Suitable for power showers and high pressure mixers
- 4 different spray patterns
- Easily adjustable sprays
- $\bullet$  Easy to fit
- Rub-clean nozzles for easy cleaning
- Fits all hoses

 White
 Chrome

 1.1540.268
 2.1605.178

 £40.80
 £46.80

## Additional Mira accessories

From soap dishes to shower seats, with Mira you can add whatever you need to create your ideal shower.



#### Mira Logic showerhead holder

- A simple alternative to the traditional slide bar
- Can make showering easier for children
- Provides useful additional holder for your showerhead
- Complete with wall fixings
- Easy to fit

White	Chrome
2.1605.149	2.1605.150
£13.08	£15.84



#### Mira Logic clamp bracket

- Replacement for Mira Response or Logic clamp brackets
- Suitable for any 22mm slide bars
- Easy to fit
- Rubber grip for easy one-handed operation

White	Chrome
2.1605.127	2.1605.128
£18.84	£24.00



#### Mira Logic wall outlet

- To attach hose to water supply
- Includes wall fixings
- Fits all hoses

#### Chrome

2.1605.199 £18.84



#### Mira Logic soap dish

- Easy to clean
- Easy to fit
- Includes wall fixings

#### Chrome

2.1605.195 £13.08



#### Mira Response soap dish

- Easy to clean
- Easy to fit
- Includes wall fixings
- Fits all 18mm and 22mm slide bars

White Chrome 2.1605.125 2.1605.126 £10.44 £13.44



#### Mira shower seat

- Includes wall fixings
- Folds away when not in use
- 150kg/23.5 stone weight limit (must be fitted to a solid wall)

White/white White/chrome 2.1536.128 2.1536.129 £123.60 £138.00



#### Mira Premium shower seat

- Slim-line design
- Integrated drainage holes
- Folds away when not in use
- 150kg/23.5 stone weight limit (must be fitted to a solid wall)

Grey/chrome	White/chrome
2.1731.002	2.1731.001
£192.00	£192.00



#### Mira Response hose

- Compatible with any shower and water system
- Easy to fit
- Metal effect PVC hose
- Brass conical endsRobust plastic inner
- Free flowing and easy to clean

Chrome 1.25m	Chrome 1.75m
1.1605.167	1.1605.168
£31.20	£33.60



#### Mira Logic hose

- Works with any shower on any system
- Easy to fit
- Double interlocked
- Strong stainless steel sleeve
- Brass conical ends
- Robust plastic inner
- Free flowing and easy to clean

 Chrome 1.25m
 Chrome 1.75m

 2.1605.166
 2.1605.139

 £36.00
 £38.40





- Mira Beat slide bar
   Works with any shower on any system
- Twist and lock clamp bracket
- Soap dish with integrated hose retaining ring/shower gel hook
- 680mm slide bar with variable fixing centres for easy replacement of existing fittings
- All fixings included

Chrome	White/chrome
2.1703.018	2.1703.017
£51.60	£51.60



- Mira Nectar slide bar
   Works with any shower on any system
- Twist and lock clamp bracket
- Soap dish with integrated hose retaining ring/shower gel hook
   680mm slide bar with variable fixing centres for easy replacement of existing fittings
- All fixings included

Chrome	White/chrome
2.1703.008	2.1703.007
£51.60	£51.60

## Mira fittings kits

Mira fittings kits come in a range of styles to complement any bathroom. Slide bar, clamp bracket, hose retaining ring, showerhead and hose all in one box - everything you need to upgrade your shower.





- Works with any shower on any system
- 4 spray patterns with rub-clean nozzles for easy limescale removal
- 1.25m easy to clean, strong and durable plastic hose
- 600mm fixing centres

Chrome	White/chrome
2.1605.156	2.1462.031
f80 40	f80 40



#### Mira Beat

- Works with any shower on any system
- 4 spray showerhead with rub-clean nozzles for easy limescale removal
- Slidebar with twist and lock clamp bracket
- Soap dish with integrated hose retaining ring/shower gel hook
- Easy to clean, strong and durable metal hose
- 680mm slide bar with variable fixing centres for easy replacement of existing fittings

Chrome 1.25m	White/chrom 1.25m
2.1703.016	2.1703.015
£81.60	£81.60

**Chrome 1.75m** 2.1703.391

£84.00



#### Mira Nectar

- Works with any shower on any system
- 4 spray showerhead with rub-clean nozzles for easy limescale removal
- $\bullet$  Slidebar with twist and lock clamp bracket
- Soap dish with integrated hose retaining ring/shower gel hook
- Easy to clean, strong and durable metal hose
- 680mm slide bar with variable fixing centres for easy replacement of existing fittings

Chrome	White/chrome
2.1703.006	2.1703.005
£81.60	£81.60
Chrome	

Chrome 1.75m 2.1703.390 £84.00





- **Mira Logic** Works with any shower on any system
- 4 spray showerhead with rub-clean nozzles for easy limescale removal
- Slidebar with push button clamp bracket
- 1.25m metal hose with brass conical ends
- 600mm fixing centres

#### Chrome

2.1605.154

£86.40



- Mira Discovery
   Works with any shower on any system
- 4 spray showerhead with partial rub-clean nozzles
- Slidebar with twist and lock clamp bracket
- 1.25m easy to clean, strong and durable plastic hose
- 600mm fixing centres

#### Chrome

2.1605.151

£88.80



#### Mira Eco

- Suitable for mixer showers +0.5 bar (not suitable for electric showers)
- 3 different aerating spray patterns with full rub-clean nozzles for easy cleaning
- Slidebar with push button clamp bracket
- Choice of 1.25m or 1.75m metal hose with brass conical ends
- 600mm fixing centres

#### Chrome 1.25m

2.1605.163

£88.80

## Mira fittings kits

Mira fittings kits come in a range of styles to complement any bathroom. Slide bar, clamp bracket, hose retaining ring, showerhead and hose all in one box - everything you need to upgrade your shower.



#### Mira Everclear

- Suitable for mixer showers +0.2 bar
- 1 simple refreshing spray pattern
- Slidebar with push button clamp bracket
- 1.25m metal hose with brass conical ends
- Prevents limescale build up
- Suitable for electric showers over 9.0kW
- 600mm fixing centres

#### Chrome

2.1605.152

£88.80



#### Mira Flex

- Suitable for mixer showers + 0.2 bar and electric showers + 9.0kW
- Mira Everclear single spray limescale fighting showerhead
- Easy-glide, extra long slide bar with friction clamp bracket for easy height adjustment
- Gel hook/hose tidy and soap dish
- 2m hose for increased flexibility
- Includes an extra showerhead holder for additional height positioning
- Includes wall fixings
- 1m slide bar

#### Chrome

1.1603.125

£142.80



#### Mira 360 Classic

- Works with any shower on any system
- Mira 360m showerhead (360 Classic), 360i showerhead (360 Magnetic) with Flipstream™ technology
- Slide bar (360 Classic), magnetic slide bar (360 Magnetic)
- Clamp bracket
- 1.25m metal hose with brass conical ends

## White/chrome (360 Classic)

1.1688.005

£133.20

## We're here to help

With over 90 years' experience designing showers for every type of customer, we know more than most about what it takes to achieve showering perfection. We're more than happy to share our expertise with you. Which is why you'll find our website packed with useful tips and advice. Visit www.mirashowers.co.uk/contactus

Alternatively, if we can't answer your question there, Mira experts are only a phone call away and happy to help. Please call us on 0844 571 5000, for information on products, showrooms, engineers or advice.

To download our brochures, and for more inspiration and advice just visit:

www.mirashowers.co.uk

# Where to buy

To search for your local stockist and to find out where to purchase, visit: www.mirashowers.co.uk and click 'Where to buy' at the top of the page.

# Kohler® family of businesses

We're owned by Kohler Co, one of the world leaders in bathroom design. KOHLER has been setting the standard for innovation, craftsmanship and new technology across the globe since 1873.

Kohler in the UK brings together a number of market-leading bathroom and shower brands, including KOHLER, Mira Showers, and RADA, to bring you an inspiring collection of bathroom sanitaryware, bathroom furniture, taps, showers and shower enclosures.

If you'd like to know more about the range of KOHLER products, please visit www.kohlermira.co.uk







#### Approval Margues



Assesses products for compliance with regulation 4 of the Water Supply (Water Fittings) Regulations 1999.



Awarded by the BEAB to products that have been evaluated against the highest European and International standards.



Awarded by the BEAB to products that have been additionally tested on performance relating to application in the care sector.



Developed by the BMA to raise use less water and save energy.



Waterwise is the leading authority on water efficiency in the UK. Every year they award their Marque to products that cut back on wasted water.



RNIB supporting blind and partialty signified people and partialty signified people (RNIB).



Certifies Type 2 Thermostatic mixing valves for the domestic market to promote the safe use of hot water, with the immediate focus on social housing.



## www.mirashowers.co.uk

#### A **KOHLER**COMPANY

©2015 by Mira Kohler Mira Ltd.

Customers in the UK & NI should contact: Cromwell Road, Cheltenham, Gloucestershire, GL52 5EP, United Kingdom

Brochure Enquiries. 0844 571 0005 Customer Services. 0844 571 5000

Customers in ROI should contact: Brochure Enquiries. 00 44 844 571 0005 Customer Services. 01 531 9337







 $ot\!\! p$  www.pinterest.com/mirashowers

www.youtube.com/kohlermiraltd

